**Doctoral Dissertation** 

# IMPLEMENTATION OF BASEL STANDARD: IMPACT ON MACROECONOMIC AND BANKING INSTITUTION

March 2017 Siti Norbaya Binti Yahaya Graduate School of Business Administration and Computer Science Aichi Institute of Technology

## TABLE OF CONTENTS

CHAPTER 1: INTRODUCTION
-------------------------

1.1 History of Basel	1
1.2 Basel I	3
1.3 Basel II	4
1.4 Basel III	5
1.5 Problem Statement	11
1.6 Research Questions	12
1.7 Objectives of Study	13

## CHAPTER 2: Analyzing Trend of Capital Adequacy and Basel Standard Using Text

Mining Technique	17
Mining Technique	1/

2.1 Introduction	17
2.2 Objectives of Study	18
2.3 Methodology	19
2.3.1 Text Mining	19
2.3.2 Research Flow	23
2.4 Analysis and Discussion	26
2.4.1 Correspondence Analysis	27
2.5 Conclusion	33

CHAPTER 3:	Financial	Performance	and	Economic	Impact	on	Capital	Adequacy
Ratio in Japan		•••••••••••••••						34

3.1 Introduction	.34
3.1.2 Overview of Japanese Financial System	.36
3. Literature Review	.37
3.3 Methodology	.42
3.3.1 Econometric Model	.47
3.4 Results and Discussion	47
3.5 Conclusion	52

# CHAPTER 4: The Impact of Basel Standard on Macroeconomic :Case of Japan and Malaysia. .54 4.1 Introduction. .54 4.1.1 How Does Basel Standard Affect the Macroeconomic. .56 4.2 Methodology. .57 4.3 Discussion. .59 4.4 Conclusion .66

CHAPTER 5: Credit Risk and SME Financing
--

5.1 Introduction	67
5.1.1 SME Background in Malaysia	69
5.2 Literature Review	70

5.2.1.	Importance of Credit Risk Assessment70
5.2.2	Financial Factor
5.2.3	Non Financial Factor74
5.3 Metho	odology78
5.3.1	Hypothesis79
5.3.2	Research Framework80
5.4 Concl	usion

### 

REFERENCES	.85
APPENDIXES	93
ACKNOWLEDGMENT	96
LIST OF PUBLICATIONS	97

## **Chapter 1:**

#### Introduction

#### 1.1 History of Basel

The Basel Committee on Banking Supervision (BCBS) is a committee among the G10 countries for special focused on banking supervisory. The main objective is to endorse and strengthen supervisory and risk-management practices. The committee reached an agreement on international meeting of capital measurement and capital standards in 1988. This agreement was named as Basel Capital Accord or also knows as Basel Standard. The first Basel Standard was introduced in 1988 with strictly precise on minimum capital adequacy or levels of capital for banks. From further discussion the committee announced that, bank needs to retain at least or more than 8 percent of capital against the amount of risk weighted assets (RWA) held by a bank.

The BCBS presented this accord not only to the G10 countries, but also to more than 100 non-member countries. Banking industry criticize the accord as too tight, besides that, there is inadequate purpose as a tool for evaluating the risks and security of banks. The BCBS welcome the critics; therefore they began full-fledged revision of the accord in 1998 to uphold confidence in international regulation. After six years of negotiation, in 2004, the committee announced a new framework known as Basel II, included a wide variety of methods for risk assessment for banks and supervisors to accommodate diversified banking practices around the world. It also attempts to enlarge the scope of risk measured and redefine the practical context in a more inclusive method by including focuses on market discipline and supervisory review proses. More precise framework has now been executed. Some economist observed the Basel I process through two-level approaches, cooperation at the international level and domestic negotiations between financial institutions and regulators.

The agreements are agreed by international regulator to strengthen accuracy method and stabilize the international banking system, besides that it is also helps to weaken the current source of modest disparity.



Figure 1.1: Basel Standard and Year of Introduction

#### 1.2 Basel 1

- i. Basel 1 focused on single risk (credit risk) related to capital adequacy
- The committee suggests minimum capital requirement need to be fixed at 8% of risk-weighted assets (RWA). RWA is defined as asset with different risk profile
- iii. Standard approach of measurement and capital culculation

#### 1.3 Basel II

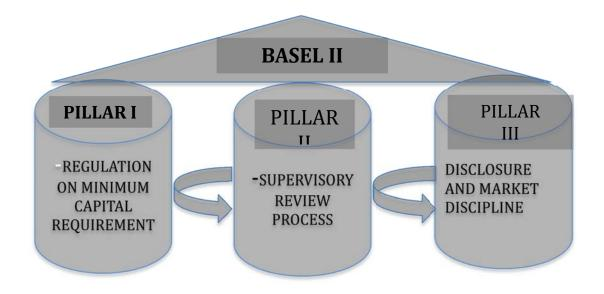


Figure 1.2: Objectives of Basel II

- i. Focused on combination of few risks including credit risk, operational risk, and market risk
- ii. Compliance with minimum standard requirement, assessment of risk profile, review of compliance with all regulation and prudent auditing report
- iii. Disclosure policy

#### 1.4 Basel III

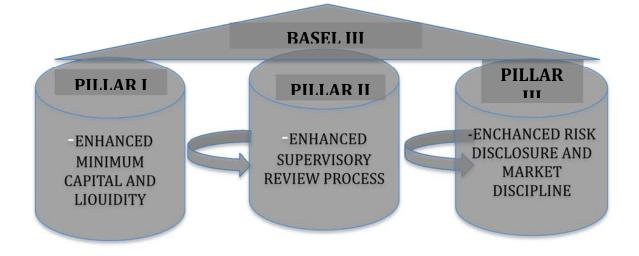


Figure 1.3: Objectives of Basel III

- i. Providing incentive for bank for better risk and return management over the long term period
- ii. To effectively triple the size of capital reserve

#### Base Committee on Banking Supervision



BANK FOR INTERNATIONAL SETTLEMENTS

## Basel III phase-in arrangements (All dates are as of 1 January)

	Phases	2013	2014	2015	2016	2017	2018	2019
Capital	Leverage Ratio			lan 2013 – 1 Jan 2017 starts 1 Jan 2015 Pil				
	Minimum Common Equity Capital Ratio	3.5%	4.0%	4.5%				4.5%
	Capital Conservation Buffer				0.625%	1.25%	1.875%	2.5%
	Minimum common equity plus capital conservation buffer	3.5%	4.0%	4.5%	5.125%	5.75%	6.375%	7.0%
	Phase-in of deductions from CET1*		20%	40%	60%	80%	100%	100%
	Minimum Tier 1 Capital	4.5%	5.5%	6.0%				6.0%
	Minimum Total Capital			8.0%				8.0%
	Minimum Total Capital plus conservation buffer		8.0%	8.0% 8.625%			9.875%	10.5%
	Capital instruments that no longer qualify as non-core Tier 1 capital or Tier 2 capital		Phased out over 10 year horizon beginning 2013					
Liquidity	Liquidity coverage ratio – minimum requirement			60%	70%	80%	90%	100%
	Net stable funding ratio						Introduce minimum standard	

\* Including amounts exceeding the limit for deferred tax assets (DTAs), mortgage servicing rights (MSRs) and financials.

– transition periods

Sources : Basel Committee on Banking Supervision, Bank of International Settlement.

The Basel Committee on Banking Supervision ("Basel Committee") decided a guidelines to deal and inclusively supported capital and liquidity rules with the goal of strengthening the global banking system in December 2010. The guidelines are comprehensively written in Basel III. Basically, as mentioned in the above paragraph, there are three main pillars established to support strengthen the content of Basel III.

This standard is originally extended from the existing of Basel II Framework. Furthermore, its presents broad definition of new capital and liquidity standards to toughen the existing regulation, supervision and risk management of the entire banking and financial institution.

Basel III was scheduled to be introduced in 2010 by the members of the Basel Committee on Banking Supervision, the completion is expected to be done in 2019. The Basel III rules were in reaction to the shortages in financial regulation that is discovered by the 2000's financial crisis. Basel III was proposed to strengthen bank capital requirements by accumulative bank liquidity and reducing bank leverage. Due to high capital buffer, the standard requires financial institution to hold more capital than the level of capital requires in previous standard. Therefore, the additional liquidity ratio are introduce to firm the holding capital in case of more severe financial crisis occur.

Basel III explain thoroughly on capital standards through more bright capital definitions and further capital buffers. The improvements will essentially control profitability and involve revolution of the bank business activities. Advanced capital

requirements will mainly influence big financial activities such as sales and trading of financial paper. These new standards will have an extensive influence to most banks, mostly in commercial banking activities.

The second pillar emphasize on supervisory review process. This pillar needs banks to define and control their risk management further from the minimum capital set in previous standard. Further risk such as interest rate risk should be combined to be more extensive. The bank management should possess good understanding in risk control and they should know to compare the definition and level of different risk involve in Basel II and Basel III. In Basel III supervisory review process is proposed not only to safeguard banks to have sufficient capital to fund all the risks in their business, but also to reassure banks to cultivate and to improved risk management methods in observing and dealing their risks.

The third pillar of Basel III explained about the risk disclosure and market discipline. Financial institution need to disclosure the risk level acceptance, this will let the investors identify and manage the risk wisely. Financial institution needs to follow the standard of reporting system that is familiar with all reader including the analyst, investor and the regulators. Because of the Basel III is established with response to financial crisis, therefore the lesson learned is to enhance risk disclosure. Besides that, Basel III forms message and involves more disclosure of a firm's capital position. The disclosure suggested under Basel III required financial institution to be clearer about their business activities and the way they report for capital to pay off the basic risks. All staff involve in reporting system especially, senior top management need to answerable for risk management, the must possess good understanding in businesses and underlying risks nonetheless qualifying them to accomplish the business with better risk controlling. Transparency in reporting system will allow regulators to evaluate systemic risks more precisely. In addition all stakeholder including, analysts, and investors will have a better opinion of the risk and returns of banks' business models.

In December 2010, the Basel Committee on Banking Supervision finalized a set of rules to support global capital and liquidity rules with the goal of strengthening the resilience of the global banking system.

The rules are meticulous in the documents Basel III with the main pillar emphasize on a global regulatory framework for more resistant banks and banking systems. Bank Negara Malaysia as a central bank of Malaysia supports the execution of these rules in order to strengthen the existing capital and liquidity standards for banking institutions in Malaysia.

The Bank goals is to execute the reform set in Malaysia in line to the globally-agreed levels and execution timeline which provides for a gradual phase-in of the standards beginning 2013 until 2019 as mention in chapter 1 related to Basel III.

# Time line for agreement of the Basel 2.5 and Basel III proposals

July	December	July 16,	July 26,	August 18,	September 12,
2009	2009	2010	2010	2010	2010
<ul> <li>Enhancements to the Basel II framework</li> <li>Revisions to the market risk framework</li> <li>Guidelines for computing capital for incremental risk in the trading book</li> </ul>	<ul> <li>Strengthening the resilience of the banking sector (capital proposals)</li> <li>International framework for liquidity risk measurement standards and monitoring (liquidity proposals)</li> </ul>	Counter- cyclical capital proposal	<ul> <li>Capital and liquidity agreements with amendments</li> </ul>	<ul> <li>Proposal to ensure the loss absorbency of regulatory capital at the point of non-viability</li> </ul>	<ul> <li>Endorsement of the July 26 agreement "Group of governors and heads of supervision announces higher global minimum capital standards"</li> </ul>

Source: KPMG analysis of BCBS, date.

Source : KPMG Analysis of Basel Committee of Banking Supervision

#### **1.5 Problem of Statement**

Problem statements of the study are:

- i. The weaker banks may find a difficulty in increasing required capital when having unfavorable economic condition.
- This will lead to few revision in banking policy related to reduction in dividend paid to shareholder, increase retained earnings, more financial paper will be issued in order to raise more capital.
- Maintaining or increasing the percentage of capital adequacy may affect the bank lending capacity and limit banking activity.
- iv. Significant pressure on profitability and return of equity (ROE) due to increase in capital requirement. Banks may increase the cost of funding, therefore need to reorganize and deal with regulatory reform that will put pressure on margin and operating capacity.

#### **1.6 Research Questions**

The study developed research questions as follow:

- I. How far the discussion and awareness about Basel Standard among media in Japan?
- II. How implementations of Basel Standard through capital adequacy impact the financial performance of banking institution?
- III. Is macroeconomic of one country is affected with the implementation of Basel Standard through capital adequacy?
- IV. What is the trend of macroeconomic indicator during the implementation of Basel Standard?

#### 1.7 Objective of study

This study will be conducted base on these research objectives:

- i. To analyze the trend and pattern of discussion about the introduction and execution of Basel Standard (BS) related to Capital Adequacy Ratio (CAR)
- ii. To investigate the financial performance and macroeconomic impact capital adequacy to regional bank in Japan
- iii. To study the trend of macroeconomic indicators during the implementation of Basel Standard

Objective 1 of this research is discussed in chapter 2. Capital adequacy ratio is widely discussed among the banking institution as they must secure certain amount as required by financial regulator. It represents the percentage of risk-weighted asset and act as the indication of no excess leverage should be hold by them. Therefore the Basel Committee has designed Basel 1, Basel 11 and Basel 111 for banking institution as a reference to ensure the capital requirement is sufficient in minimizing the operational risk. Objective 1 aims to analyze the trend and pattern on capital adequacy and its execution in banking system in Japan after the introduction of Basel Standard. The study covered the 11 years articles published in Nikkei 21 from 2004 to 2014 by using text mining and correspondence analysis as a methodology. RMeCab and MeCab in R statistical tools were used and it leads to present the importance of Basel Standard as guidance in determining the level of capital adequacy ratio. From the research, the result discussed conclude that the result has captured a tendency to anticipate the changes in global issue related to credit risk management raised in Basel Standard. An interesting trend and pattern of words appears give a general view about how far the discussion and whether it gives enormous impact to Japanese people.

Chapter 3 in this research discussed further about objective 2 of this research. Objective 2 touch on the impact of financial performance and economic impact of capital adequacy ratio to banking institution. Capital adequacy is a crucial factor in determining the level of risk absorption of a banking institution. This issue has been discussed widely as it is an important yardstick to gauge the complete picture of banking performance. Capital adequacy is closely related to the economic performance of related country, therefore, this study investigates the financial performance and economic impact of capital adequacy ratio in Japan. Five variables were employed that represent economic performance - unemployment rate, inflation rate, real exchange rate, money supply and gross domestic product, while financial performance of the regional banks consisted of six variables, namely the deposit-toasset ratio, return on assets, return on equity, total assets, total deposits and total loans. 64 regional banks were evaluated over a period of 10 years from 2005 to 2014. Secondary data were composed of World Bank data and the individual financial statements of Japanese regional banks. The results show a various signs of relationships between variables and it was slightly different from previous study. This was supported by result tested by panel regression analysis and correlation analysis conducted in order to measure the relationship between capital adequacy and each variable. From deep analysis, we hope this discussion among other gives a vast reference to depositor, banking institution and policy maker in not only maintaining but also need to improve the level of capital adequacy for a stable security to all parties.

Objective 3 of this research is discussed in chapter 4. Bank of International Settlement (BIS) has introduced a new framework in order to strengthen the regulation in term of risk coverage and security of lending activity held by financial institution. However the framework is seen to give a massive impact to some macroeconomic indicators. Therefore this study aims to analyze the trend and impact of macroeconomic performance during the introduction of Basel Standard. Since the impact of macroeconomic performance of some countries reflects in different ways to the standard, hence this study focused on comparative study between developed and developing country represent by Japan and Malaysia. Study period covered from 2000 to 2015. Gross domestic product (GDP), inflation rate (IR) and annual exchange rate (AER) are among the macroeconomic indicators considered into this study, all data are gained from world bank's website

Bank of International settlement established the Basel Standard based on main pillar which is maintaining capital adequacy in financial institution in order to control credit risk due to default by borrower. Hence, this study also investigated the caused that led to credit risk. Other than personal loan, business loan is among the major loan managed by financial institution. There is more financial institution established to focus on lending business loan to SME (small medium Enterprise). However, Before loan can be granted to borrower, all FI must have their own model in analyzing the capacity of borrower to pay back the loan, therefore all factors included in the credit model need to be able to examine from overall view Forecasting of small and medium enterprise (SME) loan default is very crucial and widely studied as it gives a significant impact on SME 's finance in decision-making process. This study analyzes the factors included in order to define and construct SME's credit risk model in SME financing process by financial provider (FP).

## Chapter 2 :

# Analyzing Trend of Capital Adequacy and Basel Standard using Text Mining Technique

#### 2.1 Introduction

Basel standard has been introduced since 1988 and time-to-time the standard was reviewed consequently based on feedback from financial institution. The standard was improved and more risk sensitive. Even though several parties have argued it but the standard is still defined as the secure reference correlated to security risk faced by most of the financial sector.

Basel Standard described capital requirement need to be secured by financial institution to shelter the unseen incoming risk that will interfere their operation. In Japan Basel rules are binding to 16 international active banks that encountered around 56% of the Japanese banking sector assets. Local bank is governed by Financial Services Agency of Japan (JFSA) enforce a marginally modified version of Basel III.

The committee suggested minimum capital requirement need to be fixed at 8% of risk weighted assets (RWA), therefore the definition of capital risk

management must be defined specifically by taking into consideration the combination of different types of risk that may affect banking's operation. Even though the Basel Standards is apply for international bank however capital adequacy is agreed to have a positive relationship with profitability for both to local and international bank (Abba,Peter &Inyang, 2013).

Level of risk exposed by the bank need to disclose to the central bank. Financial crisis in 2008 had attracted full attention from financial market, Basel II had been revised and new standard (Basel III) was released in 2010. However Basel II is not fully superseded by Basel III. The main purpose of new guidelines is to promote a strong banking system by fully concentrating on liquidity, leverage and capital. In the Basel III Japan Assessment, the Basel Committee gave Japan rankings of "Grade 3", and "Compliant" or "Largely Compliant" in each detailed finding (Toshikawa, Bingham & Mimura, 2014).

#### 2.2 Objective of Study

Capital Adequacy always seen as a critical issue discussed by financial institution. It is defined as percentage ratio of a financial institution's primary capital to its assets used as a measure of its financial strength and stability (Asikhia & Sokefun, 2013)). The study focused on the analysis of text as some indication of extensive discussion that have been done and captured by financial sector. Trend and pattern of discussion about the introduction and execution of Basel Standard to capital adequacy ratio will be studied. Therefore the overall view about the discussion can be concluded effectively.

This research emphasizes on combination of text mining and correspondence analysis. This method have a limited literature, other than that the existing reference related to analysis on trend of capital adequacy and Basel standard in Japan are mainly published in Japanese language, therefore this article is likely to globally give vast reference to researcher around the world especially to non-Japanese speaker.

#### 2.3 Methodology

In order to close some discrepancy in Basel I, the committee decided to replace it with new accord called Basel II in 2004. Basel II superseded the old standard by introducing a better risk calculation technique by maintaining minimum 8% capital adequacy; it is very crucial to ensure the risk monitoring process is running effectively. To study the level of discussion and execution of Basel standard, text mining is employed in this study.

#### 2.3.1 Text Mining

Text Mining is the process of extracting information from different printed resources. An important component is the connecting the extracted information to form new facts or new theories to be discovered more by means of experimentation. Besides that, text mining involves the variation field named data mining. It used to produces remarkable patterns from huge databases

According to Witten (2004), text mining performs to hold the whole of automatic natural language processing and, arguably, far more besides, for example, analysis of linkage structures such as citations in the academic literature and hyperlinks in the Web literature, both useful sources of information that lie outside the traditional domain of natural language processing.

Fan et al (2006) explained that text mining is related to data mining, but it is intended to handle structured data from databases and working with unstructured or semi structured data sets such as email, full-text documents, and HTML files. They agreed that text mining is a much better solution for companies with large volumes of information.

Text mining applies the same analytical functions of data mining to the domain of textual information. This is discussed in study done by Dorre et al (1999). They have tested the method in relying on sophisticated text analysis techniques that condense information from free-text documents. The study positively practical in studying patent portfolios, customer complaint letters, and competitors' Web pages

Text mining is the study of data enclosed in expected text by transforming text into statistical data. This method is used to study the trend and pattern of discussion about the introduction and execution of Basel Standard (BS) related to Capital Adequacy Ratio (CAR). The study captured the nouns as an importance concept. The articles were analyzed using Text mining technique through R software using RMecab and MeCab. These methods managed to recognized Japanese character and google translator is used in translation process.

The data targeted the news published in Nikkei 21 for the period of eleven years since 2004 to 2014 published in Japanese language. The comprehensive search leads to total of 262 substantial articles. The process of searching the articles is shown in figure 2.

In Japan Nikkei is known as one of the biggest media corporation specialized in financial and business news. This research gained data from news published in Nikkei 21, besides Nikkei 21, Nikkei Veritas similarly published professional finance news unfortunately this publication is relatively new. Since this research covered eleven years time from 2004 to 2014, we cannot use for correspondence analysis because Nikkei Veritas is only started their publication in February 2008 as a weekly newspaper.

Besides newspaper, this research declines to consider publication through Web and Television program, this is due to low coverage in term of financial news compare to Nikkei 21, which is reliable and professionally focuses on financial news. Figure 1 shown the comparison of publication of Nikkei 21 and ASAHI newspaper regarding BIS Rules. For the period of eleven years (2004 to 2014) total publication related to BIS Rules for Nikkei 21 is 208 compare to ASAHI newspaper, which only covered 45 publications for the period. Therefore this research concentrated only on Nikkei 21.

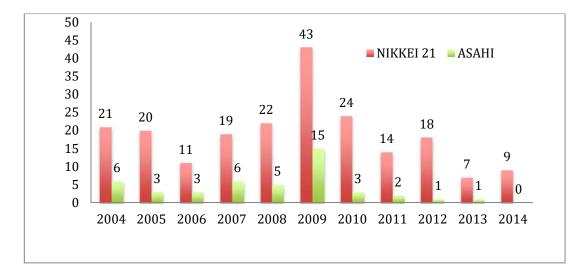


Figure 2.1 Total publication For Nikkei 21 and Asahi Newspaper in Year 2004 until 2014

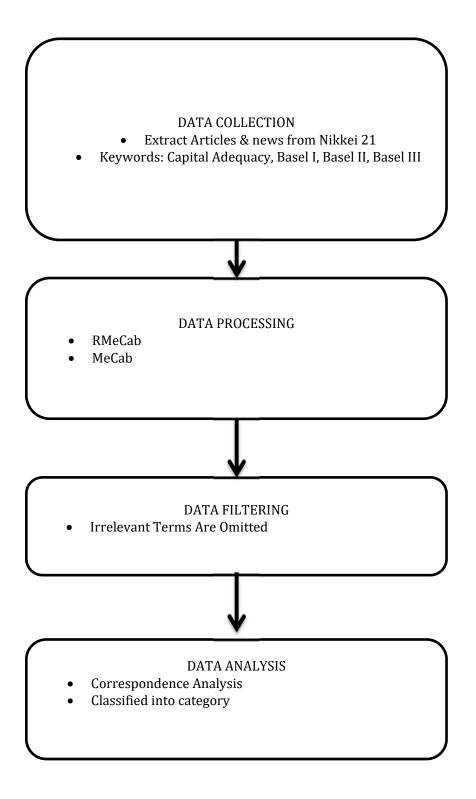
According to Tan (1999) text mining is believed to have commercial potential higher than data mining because of more hidden indication normally enclose in written way. Limited study had been done using text mining analysis, however most of the researcher agreed that text mining in overview is an interdisciplinary field of activity amongst data mining, linguistics, computational statistics, and computer science (Xavier & Doris, 2012). It involve the processes such as text classification, text clustering, taxonomy creation, document summarization and language analysis. Furthermore text mining gives a picture in reading and analyzing information retrieve from comprehensive text and data. Table 1 shows the result of article searched for each year by using a few keywords related to the capital adequacy and Basel Standard.

Year	Articles
2004	15
2005	13
2006	16
2007	61
2008	26
2009	19
2010	29
2011	44
2012	18
2013	10
2014	11
Total	262

Figure 2.2 Number of Selected Articles

#### 2.3.2 Research Flow

The process of extracting articles from Nikkei 21 are began from selecting the related year and keyword such as capital adequacy, Basel I, Basel II and Basel III were key in into search bar. The same process was repeated until 11 year starts from 2004 until 2014. This period of study covered the introduction and execution of the three Basel Standard. The result of number of articles found can be seen in Table 1. In data processing, RMeCab and MeCab are used in order to achieve the objective of the study by analyzing the articles. MeCab is capable in detecting and reading the Japanese character that is very helpful to non-native speaker. Once the articles are analyzed, two categorical data (year and word) are produced. Google translator from Japanese language to English is used in data filtering. Next step is by screening all the captured words, irrelevant words and character such as numbers, hyphen and others are omitted. Resulting from the filtering and screening process, the study able to capture 56 relevant words as shown in table 3. This is very crucial process as the captured relevant words will be analyzed and the accuracy of the overall result can be done precisely. 56 words captured are then analyzed using correspondence analysis. Summarize of research flow is displayed in figure 2.



**Figure 2.3 Research Flow** 

#### 2.4. Analyses and Discussion

By using substantial keyword search, total of 262 articles have been extracted, while 56 relevant words have been recognize. Wide discussion had occurred in 2007 and 2011. The word crisis is specifically referring to the global issues for instance the collapse of Lehman Brothers and subprime issue makes financial and market player more concern on capital adequacy and risk management as appeared in Basel regulation. Basel committee seeks to improve capital adequacy and liquidity risk management by introducing more stringent risk assessment to strengthening their capital (Aleksandra, Dalia, & Julija, 2014).

In addition the introduction and execution of Basel standard also attract financial institution to respond to the contents, therefore the word such as stability and recovery are frequently appeared. Furthermore Fukushima earthquake (2011) give massive impact to local banking institution as they started to deeply think on the present percentage of capital adequacy to secure their operational risk.

After Lehman Brothers crisis Europe and China became central issue, as represent in Table 3 and Figure 4, the words Europe and China are steadily appeared at year 2008 and above. The word crisis had appeared the most in 2008. From a substantial word search, exciting discussion about risk management occur in 2008 and 2007, furthermore the discussion about risk had been globally discussed even before the Lehman Brother's problem. Risk minimization by combining different type of risk such as operational risk and market risk are among the popular risk minimization debated in Basel III. Realistic words (recovery, stability and crisis) for common discussions related to Basel Standard, credit risk minimization and capital adequacy are strongly found in the result.

#### 2. 4.1 Correspondence Analysis

Correspondence analysis (CA) is used as a tool for data analysis. Limited study is done in analyzing data by using this method. The advantage of using CA is due to precision in analyzing textual data converting into statistical data. Besides that CA is proven to read short texts of high content density [10]. The result from CA is plotted in two-dimensional scatterplot as shown in figure 3.

Correspondence analysis is a graphical technique to illustrate which rows or columns of a frequency table have similar patterns. In the correspondence analysis plot, there is a point for each row and for each column. Correspondence Analysis is use when there are many levels which making it tough to develop valuable data from the mosaic plot.

The row can be explained as the set of row rates, or the counts in a row divided by the total count for that row. Points in the correspondence analysis plot are close together. The distance between a row point and a column point has no meaning. Nevertheless, the directions of columns and rows from the origin are meaningful, and the relationships help interpret the plot. From figure 3, the trend and pattern of discussion about Basel Standard and capital adequacy are illustrated. Microsoft excel is used to plot each word in X and Y axis.

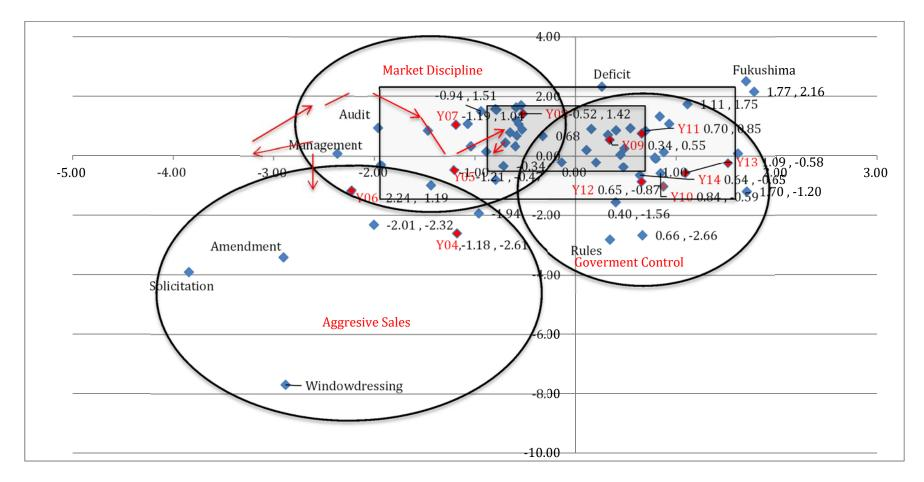


Figure 2.4 Two Dimensional Graph of Correspondence Analysis and Canonical Correlation Analysis

From correspondence analysis the study had proven that the data resulted to standard normal distribution where mean is zero and the total variance is equal to 1. CA is analyzed using two-dimensional as it is more precise and accurate. In figure 3, data are reading in one sigma and two sigma. It can be seen that at least 50% level of satisfactory, where the words scattered in the shaded area.

To strengthen the analysis, canonical correlation analysis (CCA) is deployed. CCA is used to measure the linear relationship between two dimensional, furthermore it also connecting cross-covariance matrices. In this study CCA constructed 49.4% contribution rate referring to table 2, and it can be concluded that the plotted words are satisfactory.

Canonical correspondence analysis (CCA) is the canonical form of correspondence analysis (CA). As a form of direct gradient analysis, wherein a matrix of explanatory variables intervenes in the calculation of the CA solution, only correspondence that can be 'explained' by the matrix of explanatory variables is represented in the final results (Greenacre, 2007)

According to Ter (1986), CCA is an extension of correspondence analysis and a popular ordination technique that extracts continuous axes of variation from abundance data. Such ordination axes are naturally inferred with the assistance of outside information and data on environmental variables. In this technique, ordination axes are selected in the light of known environmental variables by impressive the extra limit that the axes be linear combinations of environmental variables.

## (1) (2)

Canonical

Year	correlatio	Eigen Value
------	------------	-------------

i cai	conclatio	Ligen value			
	n				
	as per R	Sq. of	(1)		
1	0.411	0.169	0.169		
2	0.339	0.115	0.115		
3	0.287	0.082			
4	0.239	0.057			
5	0.208	0.043			
6	0.191	0.037			
7	0.152	0.023			
8	0.140	0.020			
9	0.131	0.017			
10	0.111	0.012			
11	0.000	0.000			
Total		0.574	0.283		
			49.4%		
Figure 2.5 Canonical Correlation Analysis					

From the result, the study can be analyzed in three categories included aggressive sales, government control and market discipline. Aggressive sales era apparently referred to collapse of Lehman Brother due to subprime issue. Lehman Brothers is among the biggest investment company in US and was filed their bankruptcy in 2008. Most of the financial reviewer concludes that the company is the largest victim of US subprime mortgage that boomed around year 2003 and 2004. Housing sale and mortgage demand are growing steadily during the year (2003 and 2004) lead to more mortgage company aggressively lend at the competitive rate.

However due to some mistake made by Mortgage Company which easily give out mortgage without complete documentation or low creditworthiness lead to the subprime bubble. Lehman Brothers acquired five mortgage companies and it seems a big mistake resulted to the failure to the company. This problem also been blamed to Basel II which is too tight to be implemented, because of that the Basel Committee introduce Basel III which is more risk sensitive.

Market discipline by definition is price system where the prices are set by sellers and consumer according to law of supply and demand without any intervention by government. Adegbite [3] agreed that macroeconomic stability act as a major factor in financial steadiness, it is crucial in maintaining stable price and insuring that public sector deficits are marginal and external debt is sustainable. Bank with greater capital adequacy ratio will absorb higher level of unpredicted losses before becoming insolvent.

### 2.5. Conclusion

Information gathered from related articles make it possible to conclude that the result has captured a tendency to anticipate the changes in global issue related to credit risk management raised in Basel Standard. We could not across to clear conclusion although a thorough study has been conducted. However an interesting trend and pattern of words appears give a general view about how far the discussion and whether it gives enormous impact to Japanese people.

This study agreed that in determining the level of capital need to be secured by any deposit taking institution, macroeconomic indicators such as inflation, economic growth and employment rate need to be considered as the indicators will significantly affected on risk management process (Harley, 2011). Other than that, the analysis done through correspondence analysis and text mining are expected to give massive reference in future.

## Chapter 3 :

# Financial Performance and Economic Impact on Capital Adequacy Ratio in Japan

### **3.1. Introduction**

Capital adequacy play a major role in banking security, and besides that, it also portrays a bank's image as a whole, potentially attracting public confidence to invest in the bank. There is a solid public relations characteristic to capital adequacy. It is commonly accepted that the readiness of capital is a perfect sign of health of a bank and a satisfactory situation to guarantee the safeguarding of certainty by investors, creditors and depositors.

Banking performance is significantly related to the macroeconomic performance, changes in level of gross domestic product (GDP) will affect level of capital adequacy ratio. Banks will conduct strict policies in lending activity since borrower's ability to repay the loan may decrease. Fall in GDP result to increase in CAR as banking institution is now securing more percentage in CAR.

The collapse of Lehman Brothers in 2008 and the Great East Japan Earthquake 2011 massively impacted the Japanese financial system. For the most part, regional banks in Fukushima Prefecture were minimally affected. Regional banks are currently required to maintain a 4% capital adequacy ratio, with some arguments put forth for whether areas tending to be affected by natural disasters need to maintain the same figure as an area with less of a probability of being hit by such a catastrophe. Affected areas probably need additional financial aid to recover from their operational risk.

Japan's economic growth is anticipated to drop slightly in 2011. Japan's gross domestic product (GDP) increased in the third quarter of 2011 since 2010, other than that progressive growth is projected in 2012. Most sectors trade statistics also indicate positive signs. In addition, the recovery of Japan's export sector was influencing by weak economic conditions in Europe and the US.

SMEs' performances in particular area affected by Great East Earthquake in 2011 are slightly decreased due to migration and decreasing number of local population. Besides that due to the contamination and radiation problem from nuclear power plant leakage, consumer avoids production from Fukushima Prefecture. According to Junichi, Akira & Masashi, (2013), small and medium enterprises in affected area faced with difficulties in obtaining a new loan is most likely the result of the double loan problem. This may increase the risk associated with the non-performing of the affected bank. Other than that, Japan economic performance also contributes to the performance regional banks. Therefore, this study attempts to investigate the relationship between Japan's economic performance and the financial position of regional bank with respect to capital adequacy ratios. This ratio reflects the management of credit risk and it is critical for protecting the depositor and to avoid any possibilities of bankruptcy.

### **3.1.1 Overview of Japanese Financial System**

Japanese regional banks have earned immense loyalty from customers because of their prudent management over their long history. The regional banks are devoted to protecting their stakeholders thorough practical management based on self-responsibility by working to stimulate further restructuring and proficiency in all aspects of management. They are efficient in responding to management issues and improving their operational risk by diversification of customers' needs. The introduction of the Basel Accord requires bank to calculate CAR based on international standards. According to the Japanese Bankers Association (Zenginkyo), banks with international standards need to maintain a CAR of 8% while domestic standards simply requires CARs of 4%.

There are a total of 64 regional banks in Japan operating based in the principle city of a prefecture. As a consequence, they normally have resilient relationships with local enterprises and government organisations. As of 2014, regional banks in Japan hold ¥172 trillion in loans and discounted bills, possess ¥236 trillion in deposits, operate 7.5 thousand branches, employ 132 thousand employees, manage 35 thousand automated teller machines and are capitalized with ¥2,556 billion in stock.

#### **3.2.** Literature Review

Capital adequacy has always been seen as a vital issue for financial institutions. It is defined as the percentage ratio of a financial institution's primary capital to its assets and used as a measure of its financial strength and stability (Asikhia & Sokefun, 2013).

Romdhane (2012) studied the determinants of banks' capital ratio in an emerging country. A model was developed to measure the relationships between a number of key variables of the banks and their profitability ratio. The study covered 18 banks with semi-annual data from 2002 to 2008. The findings seemed to agree that the interest margin and risk strongly influenced the capital ratio. Guarantees by the bank to provide returns to investors may raise banking pressure, but is contrasted to the fact that investors value higher returns, potentially attracting more deposit to the institution.

According to Victor and Juan (2000), optimal financial decisions must consist of setting a capital ratio that is the sum of the regulatory minimum plus a capital cushion. This ratio assists in reducing the probability of capital distress below the regulatory necessity.

The Basel Standard was introduced in 1988 and implemented subsequent feedback from financial institutions. The standard was upgraded to be more risk sensitive. Although various parties argued against it, the standard is still distinctive as a safe reference associated with security risk encountered by most of the financial sector.

The Basel Standard made requirements for capital that needed to be locked by financial institutions to protect them from any hidden risk that might disrupt their operations. In Japan, Basel rules are binding to 16 internationally active banks that encompass approximately 56% of Japanese banking sector assets. Local banks are administrated by the Financial Services Agency of Japan (JFSA) that enforces a marginally modified version of Basel III.

The Basel committee suggested a minimum capital requirement needs to be secured at 8% of risk weighted assets (RWA), so, therefore, the explanation of capital risk management must be clearly defined by reflecting the combination of different types of risk that may affect banking operations.

According to Basel standards, the level of risk visible to the bank needs to be revealed to the central bank. The financial crisis in 2008 had attracted full attention from the financial markets, and Basel II was reviewed and a new standard (Basel III) was released in 2010. Nevertheless, Basel II is not fully superseded by Basel III. The main resolution of the new rules was to encourage a solid banking system by fully focused on liquidity, leverage and capital. In the Basel III Japan Assessment, the Basel committee gave Japan rankings of "Grade 3", "Compliant" or "Largely Compliant" in each detailed evaluation (Toshikazu, Bingham, & Aizawa, 2014). The Basel committee seeks to improve capital adequacy and liquidity risk management by introducing more stringent risk assessment to strengthen capital (Aleksandra, Dalia & Julija, 2014). Even though the Basel standards apply to international banks, capital adequacy is thought to have a positive relationship with profitability for both international and local bank (Abba, Zachariah, & Inyang, 2013). Hanke (2013) found that in 2010, the Bank of International Settlements (BIS) introduced Basel III - a global regulatory framework - for the purpose of hiking capital requirements.

The primary function of bank capital is to provide resources to absorb possible future losses on assets (Ahmet & Hasan, 2011). In determining the level of capital needing to be secured by any deposit-taking institution, macroeconomic indicators, such as inflation, economic growth and the employment rate, need to be considered as the indicators will significantly influence risk management process (Harley, 2011).

Adegbite (2010) agreed that macroeconomic stability acts as a major factor in financial steadiness, it is key for maintaining stable prices and it insures public sector deficits are marginal and external debt is sustainable. Banks with greater CARs will absorb higher levels of unpredicted losses before becoming insolvent. This study considered economic indicators and the financial positions of each bank as variables to examine the impact of the capital adequacy ratio.

Asikhia and Sokefun, (2013) indicated that capitalisation and profitability are indicators of bank risk management efficiency and mitigate losses not covered by current earnings. Profit or returns generated by the bank demonstrates the level of security, and besides-the investment from investor will be higher. Thus, profitability plays a major role in convincing depositors to supply funds in the form of bank deposits on beneficial terms.

Previous studies observed that bank profitability is normally measured by return on assets (ROA), return on equity (ROE) and net interest margins (NIM). ROA is commonly affected by a bank's policy decisions and uncontrollable factors connected to the economy and government regulations. Many regulators believe ROA is the best measure of bank profitability (Hassan & Bashir, 2003). In addition, profitability is best represented by ROA, as it shows the ability of the firm to generate returns on its portfolio of assets.

Harley (2011) investigated the impact of banks' characteristics, financial structure and macroeconomic indicators on banks' capital bases in the Nigerian banking industry for 28 years. The study applied an error correction framework and revealed that economic indicators, like rate of inflation, real exchange rate, demand deposits, money supply, political instability and return on investment are the most robust predictors of the determinants of capital adequacy in Nigeria. Additionally, the study also determined that there is a negative relationship between inflation and banks' capital base as inflation erodes bank capital in most developing economies.

Abba et al (2013) examined the relationship between capital adequacy and banking risk. Three independent variables were used - risk-weighted asset ratio, deposit ratio and inflation rate. Twelve banks were sampled from a population of twenty-two banks in the Nigerian banking industry over a period of five years. The study adopted value at risk theory and found that changes in the capital adequacy ratio are explained by changes in the independent variables - there is a significant negative relationship between risk and the capital adequacy ratio of banks, meaning that when risk levels rise, the capital adequacy ratio falls in the Nigerian banking industry.

According to Adegbite (2010), there is a mutual connection between stability in macroeconomic, regulatory and supervisory policies. It helps maintain the strength of a financial institution. If, however, an institution becomes unstable, then the policies should be geared towards resolution policies.

Samson & Harley (2012) examined the impact of capital adequacy in the banking sub-sector and the growth of the Nigerian economy using macroeconomic variables over a period of 30 years. It employed the error correction framework and co-integration techniques to test the relationship between bank capital base and macroeconomic variables. The study suggested that political stability might reduce financial distress and bankruptcy. In addition, the study also established that there is a negative relationship between inflation and banks' capital base as inflation erodes bank capital in most developing economies.

Ahmet and Hassan (2011) examined the determinants of Turkish banks' capital adequacy ratio and its effects on financial positions of banks for five years.

The study used nine variables from different viewpoints, including profitability, leverage, liquidity and the size of the bank. It was observed that leverage had negative a relationship with while profitability positively influenced the CAR.

### 3.3. Methodology

The purpose of this study was to examine the factors influencing Japan regional banks' capital adequacy ratios and its effect on financial position and economic level. Secondary data were gathered from World Bank data and the individual financial statements of 64 regional banks in Japan. This study covered a 10 years period, beginning in 2005 to 2014.

In order to analyse the relationship between a banks' financial position, represented by total assets (TA), total loans (TLoan), total deposit (TDep), return on assets (ROA), return on equity (ROE) and the deposit-to-asset ratio (DAR) with the dependent variable, capital adequacy ratio (CAR), panel data regression methodology was used. Other than that, the same methodology was applied to investigate the relationship between economic level and CAR whereby the economic level will use the inflation rate (INF), real exchange rate (REx), unemployment rate (UNEM), money supply (MS) and gross domestic product (GDP) as economic indicators. CAR is calculated according to the formula and rules fixed by Japanese Bankers Association. A clear picture of variable can be seen in Figure 1.

Total assets (TA) represent the size of the bank. It is important to determine the extent of the ability of the firm to generate profits in future. It also helps firms operate in the long-term. Thus, total assets directly influence the calculation of CAR. Total loans (TLoan) include short-term and long-term debt. It is also considered a company commitment and firms need to make sure they possess the ability to survive by being able to pay the debt in a fashion designated by the creditor. Risk in the form of interest rate risk and operational risk will be mitigated if the company is able to generate sufficient profits to service existing loans.

Total deposits (TDep) are known as the amount of the investor or depositor's money that is placed with the institution. Companies with high profiles are likely to gain more profits compare to companies that are highly exposed to financial risk. This indicator is really about the security of the investor associated with their deposit.

Return on assets (ROA) by definition is a ratio of net income and total assets. It shows how profitable a firm is relative to its total assets. ROA convey the message of how efficient the firm is in generating earnings. The formula for ROA:

## Net Income (Beginning + Ending Total Asset)/ 2

Return on equity (ROE) indicates the ratio of net income and shareholder equity. The money invested by shareholders is projected to be used in wise investments that will generate high returns. Higher ROEs will affect the CAR of the company since the shareholders will contribute more capital to the company.

## Net Income (Equity

The deposit-to-asset ratio (DAR) is one that measures the ratio of deposits used to generate assets of the company. DAR seems to have a positive influence on the CAR of a company.

## Total Debt Total Asset

Inflation rate (INF) by definition recorded the changes of price level of goods and services that may affect the level of consumer purchasing power. Inflation rate is a vital indicator for evaluating a country's economic level. In order to have an excellent economy, the government needs to control the prices of goods and services so as to positively regulate the cost of living for the consumer.

Real exchange rate (REx) is the purchasing power of one currency relative to another. The difference between currencies affects the stability of a particular currency. Besides that, it also affects economic level of a country. Currency levels significantly impact import and export businesses as consumer need to pay an import tariff from trading imported goods.

Unemployment rate (UNEM) is defined as the percentage of the total labour force that is unemployed but actively seeking employment and willing to work. It is the most closely observed statistic because a growing rate is a sign of a diminishing economy that may call for cuts in interest rates. In addition, a falling rate indicates a rising economy that is commonly complemented by a higher inflation rate and may necessitate an increase in interest rates.

Money supply (MS) is total amount of money available in an economy at a specific time. Standard measures normally include currency in circulation and demand deposits. Records of money supplies can be found at a country's central bank. Money supplies need to be closely monitored as it may influence the level of inflation and the exchange rate.

Gross domestic product (GDP) is the monetary value of finished goods and services produced within a country during a specific time period. GDP includes private and public consumption, investment and the difference between exports and imports. GDP is a vital statistic for measuring a country's economic level.

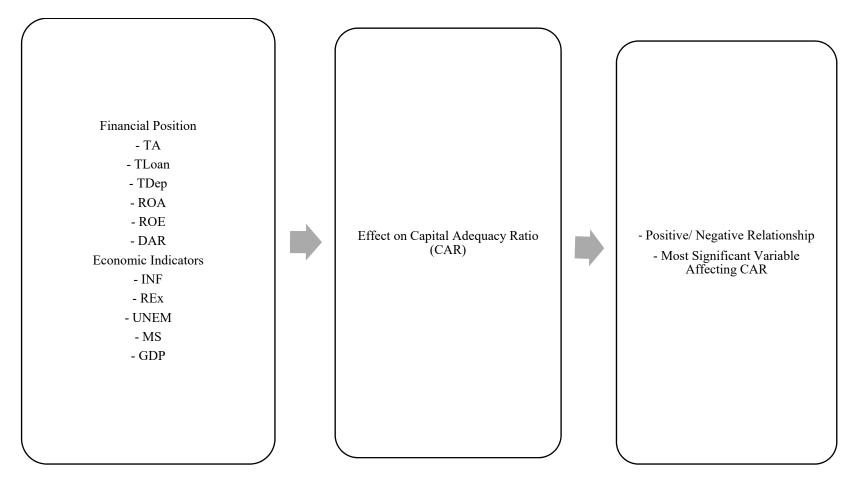


Figure 3.1. Research framework

### **3.3.1 Econometric Model**

This study investigates the effects of banks' financial position and economic indicators on the capital adequacy ratio by using the panel regression model. Based on a review of the theoretical literature, the following panel regression model is formed:

$$CAR_{it} = \beta_0 + \beta_1 TA_{it} + \beta_2 TLoan_{it} + \beta_3 TDep_{it} + \beta_4 ROA_{it} + \beta_5 ROE_{it} + \beta_6 DAR_{it} + \beta_1 INF_{it} + \beta_2 REx_{it} + \beta_3 UNEM_{it} + \beta_4 MS_{it} + \beta_5 GDP_{it} + \varepsilon_{it}$$
(1)

In the previous equation,  $\beta_0$  is a constant and  $\beta$  is a coefficient of the variables while  $\epsilon_{it}$  is the residual error of the regression.

### 3.4. Results and Discussion

Table 1 shows the results of numerous descriptive analyses calculated based on selected variables, specifically the means and standard deviation. Dependent variable is represent by capital adequacy ratio (CAR) while others are independent variables. During the study period, CAR averages at 10.94%, this figure being rather high compared to the regulatory requirement of 4%. This indicates that regional banks remained strong and stable over the course of the study. Furthermore, the standard deviation of CAR is 3.52%, demonstrating the slight disparity between the CAR of various banks.

Variables	Observation	Mean	Std. Dev	
CAR	640	10.941	3.529	
ТА	640	37236.51	26341.26	
TLoan	640	25341.14	30301.92	
TDep	640	35686.15	22365.04	
ROE	640	3.6222	13.193	
ROA	640	0.864	6.115	
DAR	640	88.698	45.649	
INF	640	-0.05	0.672	
REx	640	83.95	29.159	
UNEM	640	4.397	0.386	
MS	640	1.47	1.283	
GDP	640	0.87	2.590	

Figure 3.2. Descriptive analysis of study variables

Table 2 is the correlation matrix employed to determine the relationship between dependent and independent variables. This study used regression analysis in order to check the effect and relationship of each variable, the same model used in previous study done by Harley (2011). It can be observed that there are inverse relationships between INF, REx, GDP and CAR, while other variables show positive relationship. There are negative relationship between inflation and CAR, this is expected sign as shown by previous study, Japan government need to retain low level inflation of in order to be further globally competitive. .

	CAR	TA	TDep	TLoan	ROA	ROE	DAR	INF	REx	UNEM	MS	GDP
CAR	1.000											
TA	0.321	1.000										
TDep.	0.301	0.981	1.000									
		***										
TLoan	0.136	0.579	0.592	1.000								
ROA	0.034	0.148	0.158	0.078	1.000							
			••••	••								
ROE	0.093	0.117	0.140	0.088	0.049	1.000						
DAR	0.149	-0.028	0.104	0.075	0.006	0.067	1.000					
			••••									
INF	-0.093	-0.078	-0.083	-0.081	0.019	-0.149	-0.031	1.000				
			••									
REx	-0.064	-0.083	-0.084	-0.008	-0.003	0.007	0.038	0.175	1.000			
		••	••					•••				
UNEM	0.079	0.092	0.105	0.099	-0.003	0.098	0.049	-0.797	-0.313	1.000		
	••	••	••••	••				••••				
MS	0.119	0.158	0.169	0.079	-0.029	0.055	0.004	-0.232	-0.123	0.195	1.000	
				••								
GDP	-0.049	-0.015	-0.017	-0.072	-0.016	0.034	-0.036	0.222	-0.529	-0.175	-0.145	1.000
								***				

*Note*. (\*\*\*) and (\*\*) significant at 1% and 5% respectively.

### Figure 3.3 The pairwise correlation matrix for dependent (CAR) and explanatory variables

Furthermore, all variables were tested for multicollinearity through using variance inflation factors; the results elicited being fairly satisfactory. Multicollinearity measure how much the variance of the coefficients (square of standard deviation) is increase because of collinearity (Romdhane, 2012). The regression results will be analysed using a fixed effect model as detailed in Table 3. Adjusted R square values are 13.2%, suggesting that 13.2% variability of the CAR can be explained by TA, TDep, TLoan, ROA, ROE, DAR, INF, REx, UNEM, MS and GDP, while the other 86.8% would be explained with other variables.

Financial position represent by TLoan shows a negative relationship with CAR and is significant at 1%. This indicate the wrong sign as a positive sign is normally expected and in line with previous study, as the high risk of exposure by the bank through loan release requires bank to keep high reserves to mitigate default risk. TDep is significant at 1% with inverse relationship with CAR, the more deposit reserve will give more security to the bank, in this case bank have an option for other banking activity instead of locking more percentage of CAR. ROE indicates positive relationship and significant at 5%. Other than that, DAR indicate a positive relationship, this is in line with result produced by Al-Sabbagh (2004).

Economic performance represented by GDP and MS show a negative sign, implying worsening economic levels should encourage the banks to attract more reserve to avoid bankruptcy. Changes in 1% level of money supply leads to an increase in CAR. This result is in line with finding from previous study Harley (2011). Real exchange rate (REx) displays inverse relation with CAR, this sign similar with the previous study Samson et al (2012), increase in REx will reduce the flow of trade activity and lowering the level of foreign direct investment (FDI).

TA, TDep, TLoan and DAR are significant at 1% while ROE, INF, and UNEM are significant at 5%.

Fixed Effect Regression Model		
10.05865		
0.0001232		
-0.0000241		
-2.91000		
-0.00593		
0.03825		
0.01432		
-0.25281		
-0.00899		
-0.75243		
-0.06837		
-0.11667		
640 (strongly balanced)		
0.1320		

Figure 3.4. Panel regression results

### **3.5.** Conclusion

This study sought to investigate the relationship between financial performance of Japanese regional banks and the economic performance of Japan with the capital adequacy ratio. Secondary data is used and gathered from annual report of regional bank in Japan and economic statistic is taken from World Bank report. This study covered 10 years period from 2005 to 2014 with a total number of 640 observations. Five variables were employed to represent the economic performance while 6 variables represent financial performance of the regional bank.

Regression analysis shows a various signs of relationships between variables were slightly different from previous study, like for instance the fact that inflation should be positively associated, through in this study; inflation and CAR are inverse to one another. It can be concluded that other factors will have more impact on regional banks when determining their CARs.

This study faced difficulties in searching for some literature about the Japanese banking performance due to most of the references are published in Japanese language, therefore this study is hope to furnish optional reference for non Japanese speaker.

In future research, additional variables should be tested in order to get more comprehensive results to explain the CAR. This research is expected to give more references to researcher especially in studying Japan banking performance and also in analysing Japan economic performance. Besides that it give compelling evidence to investor and banking institution about the importance of securing enough capital in order to mitigate the banking risk.

## Chapter 4 :

# The Impact Of Basel Standard On Macroeconomic : Case Of Japan And Malaysia

### 4.1. Introduction

Basel Committee on Banking Supervision (BCBS) was found in 1974 and suggested best practice for banking standards. This practice essentially focuses on capital measurement system. It has been introduced to guide financial institution and improving required level of capital, hence firming the capacity to mitigate any uncalculated risk that may occur in future.

Basel committee until now succeeds in introducing three standards known as Basel I, Basel II and Basel 111. It first was introduced in 1988. These three rules are initially focused on credit risk before extended to a combination of risk that is expected to define risk extensively. Basel II was announced in 2004 with better upgrading to improve the regulatory system in monitoring capital requirement.

Basel Committee introduces third Basel in 2010; Basel Ill is more strict and comprehensive in defining and covering the credit risk, liquidity and capital adequacy of financial institution. It aims to improve banking sector's ability to absorb financial and economic shock, thus plummeting the risk of spillover from the financial sector to the real economy (Financial Stability and payment System Report, 2010). This rule is established to react on the financial crisis occurred around 2008. Since Basel III is prepared closely to manage financial crisis, thus it is nearly to have a significant macroeconomic impact.

Currently the solvency ratio was retained at 8% of risk weighted asset (RWA), while Tier 1 capital base was fully retained at 6% in 2015, the percentage was increased from 4% of RWA which had secured by financial institution start from the introduction of Basel 1 (Shearman & Sterling LLP, 2011).

Bank security is always connected to the percentage of capital retained by bank in order to face with any possibility that bring to financial collapse, other than that bank may use that capacity to get advantage on accessing to credit market. The percentage of retained capital should be more that required by regulator. This is agreed by Slovik & Cournede ,(2011), they found that adequate capital need to be secured especially by small and medium sized bank and for banks operating in developing or emerging markets.

Few studies have been done to verify the relationship between Basel III and certain macroeconomic indicators. Most of them are using gross domestic product (GDP) to represent the macroeconomic indicator.

In order to contribute and add more literature and reference to future study, this paper focuses on analyzing trend of implementation of Basel Standard and its relation with macroeconomic indicator. Besides that comparative study between Japan and Malaysia is conducted to measure between developed and developing countries' economic performance.

### 4.1.1 How Does Basel Standard Affect the Macroeconomic?

Basic objectives of Basel Standard

- i. Securing the adequate capital
- ii. Extending risk coverage
- iii. Prevention of unnecessary leverage
- iv. Strong liquidity
- v. Sound management and supervision of risk

### Figure 4.1: Basic Objectives of Basel Standard

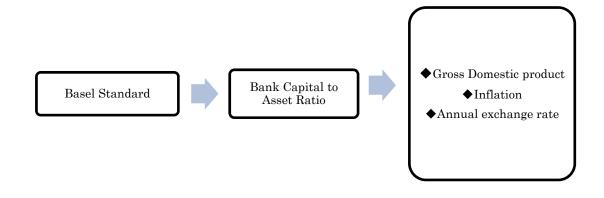
By referring to the basic objectives of Basel Standard in Figure 1, securing adequate capital is very critical to financial institution. It acts as a hard shield to protect and absorb from any unexpected financial risk that may occur due to loose in tightening the holding capital.

Major financial crisis in 1997 and 2008 set the new standard for Basel Committee. Currency crisis and subprime issue has lingered around the finance department as it affects the main economic indicator such as GDP, exchange rate and inflation rate. These indicators are closely monitored as it portrays the overall country performance. Previous study proven that by securing more capital, the GDP is slightly affected. This is because, in order to secure more capital and liquidity, financial institutions try to reduce the percentage of loan and in the same time issue more equity and revise the percentage of retained earnings by reducing dividend payment. Company with high demand for loan may affect trough this policies. It intruded the business growth and new investment.

### 4.2. Methodology

This study aims to analyze the trend of macroeconomic indicators when Basel Standard has been introduced. The analysis covered the trend for years 2000 to 2015. Macroeconomic indicators are represented by GDP, inflation rate and annual exchange rate. Bank capital to asset ratio is used to represent the Basel Standard indicator. Data is gathered from World Bank website.

Since the introduction of Basel Standard in 1988, most countries have accepted to implement these Standards; however some of them are not fully adopt it since every country still regulated by their own policy. In addition Basel III considering multi-dimensional approach by concentrating on the level of capital and liquidity secure by financial institution to face with any possibility of financial crisis. Financial crisis occurred around 2008 slightly affect countries around the world. This study aims to compare the economic performance of developed and developing country by taking Japan and Malaysia to represent each category. Study on impact of Basel standard on emerging economies has caught the attention of many researchers, this study is very crucial in measuring how these standard connecting to the non-members of BCBS and developing countries in Asia. Besides that, this study contributes to the answer on weather Basel Standards is needed in well-capitalized banking sector.



**Figure 4.2: Research Framework** 

Bank capital to assets ratio (BCAR) in japan and Malaysia were last measured at 5.82% and 10% respectively in 2015. BCAR by definition is the ratio of bank capital and reserves to total assets. Capital and reserves include funds contributed by owners, retained earnings, general and special reserves.

In order to measure the effectiveness of Basel standard, the Gross Domestic Product (GDP) should be closely monitored as GDP represent a budgetary value of all the finished goods and services manufactured within a country in a specific time period. In Japan GDP was measured at 4123.26 billion US dollars in 2015. Meanwhile in Malaysia GDP was recorded at 296.22 billion US dollars in 2015. According to Lacarno (2011), GDP loss becomes more significant due to greater capital requirements cause not only higher lending rates, but also limits in the supply of credit.

Inflation rate by definition is a level of consumer price index. Inflation rate in Japan plummeted by 0.4 percent in July of 2016, it continuous for two month due to decline in cost of housing and transport. While in Malaysia, the consumer price index increased 1.1 percent year-on-year in July of 2016, compared to a 1.6 percent gain in June (The Department of Statistics Malaysia).

The third measurement of the impact of Basel standard is annual exchange rate. This study used annual or yearly rate to compare with the other economic indicator. Exchange rate is also known as a foreign exchange rate between two currencies. Beside that it also know as the measurement rate at which one currency will be exchanged for another.

### 4.3 Discussion

Previous studies have proven that Basel III is among the most affected standard to macroeconomic indicator. Since the introduction of Basel III in December 2010, the increment of capital by banking institution create an earning shortfall and drive up the cost of securitization and structured financing (Eufrocinio & Jami'ah, 2013). According to International Institute of Finance (IIF) stated that the implementation of Basel III probably cut the economic advancement for the next five years by 3 percent, the study have been done on United States, The Euro Zone and Japan (IIF, 2011).

Countries	Author	Impact of one Percentage	Estimation Model.
covered		point in capital	
		requirement on GDP	
		during Basel III	
		implementation period.	
United States,	Slovik and	Decrease in GDP by	DSGE
Euro	Cournede	0.20%	
Area,Japan	(2011)		
Italy	Locarno (2011)	Decrease in GDP by	Structural
		0.33%	
Unites States	Angelini et al	Decrease in GDP by	DSGE
	(2011)	0.09%	
Unites States,	International	Decrease in GDP by 3.2%	Not Available
Euro Area,	Institute of		
Japan, UK and	Finance (2011)		
Switherland			
France	Sy (2011)	Decrease in GDP bby	Not Avaiable
		0.3%	
Philippines	Santos and	Increase in GDP by	Structural (panel
	Bernabe (2012)	0.01%	least square, VAR)

Source: Eufrocinio and Jami'ah (2013)

### Figure 4.3: Summary of previous literature

From Figure 3, it can be analyzed that most literature used to investigate the relationship between Basel Standard and GDP performance, the result shows that, study conducted by Santos and Bernabe (2012) found the increment of GDP by 0.01% of one percent point in capital requirement during Basel 111 implementation period. Unlike other studies which showed a slight reduction of GDP performance.

Macroeconomic indicators in Japan and United States are less affected by others area compared to euro area, this is generally due to high percentage of bank credit intermediation is demanded in euro area economy (Slovik & Cournede, 2011). After the completion of implementation of Basel III, GDP growth is expected to be slightly quicker than the current trend,. This trend is projected by Hazel& Eufrocinio (2012).

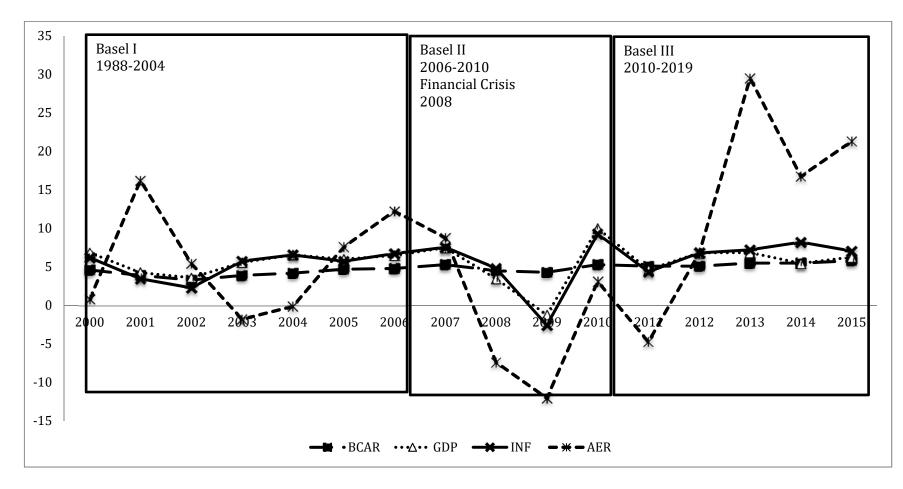


Figure 4.4: Trend Analysis of BCAR and Macroeconomic Indicator of Japan

Figure 4 shows the trend of Japan economic performance along the implementation of Basel standard from year 2000 to 2015. Bank capital to asset ratio is slightly increase every year, while GDP growth is fluctuated before slightly decrease after the introduction of Basel III in 2010 onward. Previous study has proven that, implementation of Basel III has distracted the GDP performance. Not only GDP but Annual Exchange Rate (AER) and inflation rate (INF) are also affected marginally during the financial crisis occurred in 2008 and 2009, while the BCAR is increase due to revision of Basel II to Basel III. Unlike other macroeconomic indicator, AER is remarkably hike in 2011 before fluctuated in 2013 onward, compare to GDP and INF which moving steadily with the BCAR trend.

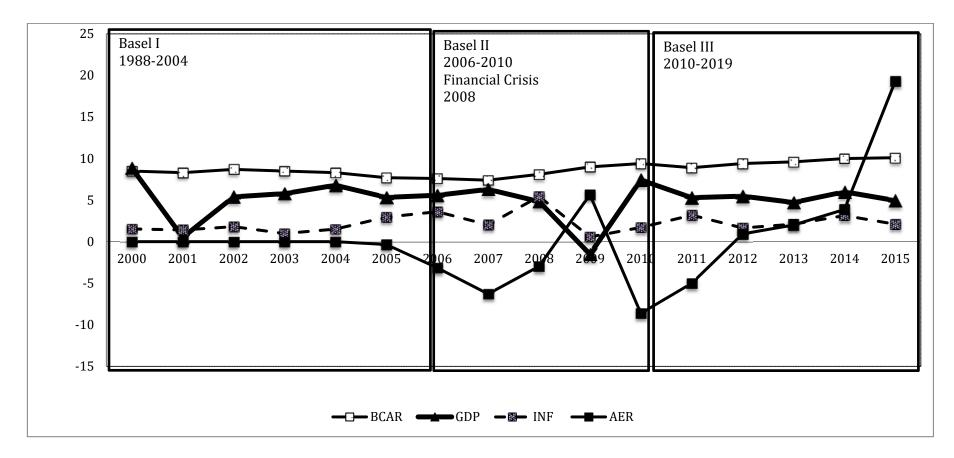


Figure 4.5: Trend Analysis of BCAR and Macroeconomic Indicator of Malaysia

Figure 5 indicates the Malaysia economic performance along the introduction of Basel Standard. GDP and BCAR performance are inverse relation. Strict rules in Basel III give a slight decreased in GDP performance from 2010 onward, on the other hand, Basel 1, which was introduced in 1988 until 2004 is more loose in tightening the capital and liquidity which resulting to more spending by financial institution and eventually contribute to increase in GDP.

In Malaysia, banking institutions are well operated at large capital adequacy and leverage levels, this is consistent with the requirements and targets set under Basel III, hence the impact of the new capital standards on the real economy is moderate (Financial Stability and payment System Report, 2010).

Political issue in Malaysia raised global attention especially from economic analyst who rated the Malaysia economy to slightly decrease from 2013 onward; hence Ringgit traded low against USD and expected to continuously decline for coming five years. The GDP performance is fluctuated caused from this issue.

### 4.4 Conclusion

This study attempts to analyze the trend of macroeconomic performance during the implementation of Basel Standard. Secondary data are gained from World Bank data. Bank capital to asset ratio (BCAR) is used to represent the Basel Standard indicator, while three variables include GDP, INF and AER are used represent the macroeconomic indicator. The study focused on Japan and Malaysia that represent the developed and developing country respectively.

From the analysis, the study concludes that, the same trend of macroeconomic performance can be seen in both countries. Besides that, this study contributes to the answer on weather Basel Standards is needed in well-capitalized banking sector in developed and developing countries.

Country with stable financial regulation, sufficient accounting standards and sound provisioning practices can employ effective and positive risk based capital requirement, (Maria et al, 2001).

In order to get the full view about the economic performance during the implementation of Basel Standard, future study should consider analysis from more economic indicators; hence the wider view of a country's economic performance can be analyzed precisely. The statistical analysis should be conducted in order to analyze the significant variable other than GDP, Inflation rate and AER.

## Chapter 5 :

### **Credit Risk and SME Financing**

### 5.1. Introduction

SME constitute 97.3% with 645,136 of all business in Malaysia and contributing 57.5% of total employment in the country (SME CORP, 2014), however the total contribution of 33.1% gross domestic product and 19% export are still lagging behind compare to the other Asia country. In The Eleventh Malaysia Plan covering 2016 until 2020 wanted all parties to support in enhancing their capability to stay competitive and resilient to the domestic market as well as discover a new opportunity in global market.

In order to expand the business, SME need financially and non-financially support. Financial institutions are now offering a lot of product to fund the companies. In addition SME Bank is established to fully offer funding for SME. However how long this trend will remain since the SME bank is now suffering with high non performing loan (NPL) at 12.3% compare to other commercial bank that perform as lower as 3.15% (SME Bank, Annual report 2014).

Every bank has their own model in measuring the company's performance, even though they possessed the best model, default is still happen. This study aims to develop a model to assess company credit risk. The measurement of company's financial performance is taken from different aspects. It is suggested by previous research to not only focus on one aspect, precise measurement should be considered from different view.

The model is estimates to provide creditors in analyzing financial strength of SMEs before making important decisions in giving out loan to SMEs. Early sign can be traced to anticipate the event of default. Prudent measurement will improve effectiveness in the banking system in operating with low cost and low NPL.

Financial institution or creditor has applied a best model in assessing and predicting the company's financial health before considering loan and investment to the company. However with the help of the existing model, non-performing loan still occur. Therefore the existing model needs to be improved in order to reduce and control any default of loan from the company.

This model will provide in depth information to financial institution, creditor and investor and act as an additional tool in assessing company performance. In short will reduce a probability of default and convince all parties to invest. This is in conjunction with Malaysian government plan setting a target of a 40% contribution to GDP by 2020 from the current level of 33%.

68

## 5.1.1. SME Background in Malaysia

SME in Malaysia has been divided into three categories namely, micro, small and medium as defined by SME Corp Malaysia 2014.

Category	Micro	Small	Medium
Manufacturing		Sales turnover	Sales turnover
		from	from RM15
		RM300,000 to	million to not
	Sales turnover	less than RM15	exceeding RM50
	not exceeding	million or full-	million or full-
	RM300, 000 or	time employees	time employees
	full-time	from 5 to less	from 75 to not
	employees not	than 75	exceeding 200
	exceeding 5		
Services and		Sales turnover	Sales turnover
Other Sectors		from RM300,	from RM3 million
		000 to less than	to not exceeding
		RM3 million or	RM20
		full-time	million or full-
		employees	time employees
		from 5 to less	from 30 to not
		than 30	exceeding 75

Figure 1: Definition of SME, SME CORP

#### 5.2. Literature Review

#### 5.2.1. Importance of Credit Risk Assessment

Increasing number of SME in developing countries has proven as a critical sector in enhancing economic growth and contributes to human development especially in eliminating poverty and boost up standard of living. SMEs must be supported to focus on both incremental as well as radical innovations to remain competitive (Ramayah et al, 2009). Furthermore SME recently has outperformed the other company in contributing to a certain percentage to economies worldwide (Altman & Sabato, 2007)

Small and medium enterprise is likely to bring high income to country, based on the statistic percentage contribution of SMEs to GDP in comparison to the other Asia country indicate that China with 59%, Indonesia 57%, Singapore 50%, Thailand 37% and Malaysia only contributed 33%. However in Malaysia even though is still low but the government is developing a lot of facilities and opportunity to SME in expanding the business. The Government injects an amount of fund to SME and encourages the participation from financial institution in granting loan to SME. However due to high uncertainty and increase in default loan by SME makes creditor take a deep precautious before decide on loan approval.

Credit risk is defined as possibility of loss due to default in financing. It involves the borrower's failure to repay or meet a contractual obligation. According to Norlida et al (2015) credit risk depends on the ability of borrower to generate adequate cash flows through operation, earnings, or asset sales to meet their future interest and principle payment of the outstanding debt. Credit risk is widely review and draw attention from Basel Committee in establishing policies for financial institution guidance, (Basel Committee, 2011). The committee identified credit risk as the dominant risk for banking and firms related to lending and deposit activities. Therefore Credit risk assessment system is very crucial in determining a capability of the company to pay the loan. Lack of skill and knowledge on predicting credit assessment will cause wrong interpretation, as a result it cause inaccurate findings.

Most of the previous researches agreed that, every financial institution and company with core business in lending must have an appropriate and perfect credit assessment model. The vital valuation is financial stability in assessing company's performance. Furthermore based on the extensive literature the measurement should consider from all aspect to determine the overall performance of the company. Financial information is major contribution in analyzing the company's performance. It assists stakeholders to make informed judgments considering numerous proportions of financial information in combination, (Godfrey et al, 2010).

In recent years, financial market volatility and economic uncertainty has attracted financial institution to focus on credit risk management. The existing models on assessing company credit worthiness are still weak and need to be improved, with the help of the existing model, the creditors still suffer with a high percentage of loan default by SME.

Assessing credit risk is said as the leading topic in modern finance, financial institution has heavily focused on the topic due to increasing number of default loan by applicant. They use both internal and external credit scoring in making decision

on loan approval (Dean & Silvia, 2008). Credit risk management is very crucial to make them retain and compete internationally. Financial institution has increased the awareness and precaution in granting loan to potential applicant in order to control loan default (Lin, 2009).

Identify the qualified loan receiver is critical, SMEs are said as more riskier than large business (James & Hwan, 2006) (Barbara et al, 2008). During a process of giving out loan, financial institutions stand with their own credit risk model. It is significant to have separate credit risk model for SME and large company (Altman & Sabato, 2007). This is agreed by Beck (2007) proved that small and medium enterprises are more constrained by financing and other institutional obstacles than large enterprise, researcher used the concept of the access possibilities frontier to clarify the difficulties in managing risk and transaction costs involved in SME especially in developing countries. Furthermore, there is no evidence that SME loan portfolios are steadily less risky or require less economic capital, than corporate loan portfolios.

As a developing country, credit risk assessment is vital in order to attract and sustain the investor's confidence to invest in Malaysia; therefore the prudent credit risk assessment should help in improving the financial system of the country. The bankruptcy rate in Malaysia shows a growth pattern and it reflected the increase rate in failure of debt repayment (Norlida et al, 2015)

Wide literature has been developed on predicting credit risk among SME. The element contained assessment from different view and yet contributes to the sound empirical study. No single measurement of financial performance is adequate for evaluating the company's performance (Damona, 2004). Evaluating from four aspect of measurement namely, measuring liquidity, leverage, profitability and efficiency of the companies is the major finding of this study. When evaluating the overall performance, often encounter the existence of multiple measurement of performance (Shashua et al, 1974).

This study focuses on assessing SME credit risk by developing a model to predict the company loan default. The model will consider both financial and nonfinancial factor. Financial ratio will be used to measure the company financial performance. In addition size, educational level of company's owner and type of industry are taken into consideration on non-financial factor.

### 5.2.2. Financial Factor

A wide literature and previous study has considered financial factor or quantitative data into their study (Fabi et al, 2005). Profitability, leverage and liquidity ratio are the most significant explanatory power in explaining the company financial performance, (James & Hwan, 2006) (Allen et al, 2004) (kanitsorn & Dessalegn, 2011). A credit risk model developed by Dietsch and Petey (2002) focused on one-factor model to evaluate default probabilities by using asset correlation in SME.

Financial ratio is a common and powerful tool used in assessing company's performance. It is highly significant in picturing a correlation between earning and probability of default (Barbara et al 2008). The ratio can demonstrate an outstanding idea of company financial situation (Dean & Silvia 2008). Altman and Sabato, (2007), have developed a model using a complete set of financial ratio considering profitability, leverage and liquidity ratio in order to find out the company with

prudent creditworthiness. These categories of ratio are enough in predicting the likelihood of SME experiencing financial distress. Financial soundness of SME is more exact when considering various ratios in combination instead of single ratio (kanitsorn & Dessalegn, 2011)

Jaroslav et al (2014) in their study indicate that financial ability of borrower is an important factor, this reflect to the capacity to repay their obligation to the bank which is determined by the level of financial performance of the company. Besides it will affect the business operation and transform to financial crisis. According to Kalogeras (2011), the first step in the assessment of financial viability was the financial analysis.

Credit risk assessment model is normally relates to financial ratio analysis. In decades, financial ratios have been applied and its accuracy has been proven to determine financial status of the firm. Financial ratio is calculated based on information gathered from financial statement; therefore the company should provide precise accounting figures (Norlida et al, 2015)

### 5.2.3. Non-financial Factor

In developing a credit risk assessment model, company's performance must be assessed from both financial and non-financial factor. Qualitative information is crucial as it act as supplementary tools for credit risk prediction (Dean & Silvia, 2008). It is agreed that quantitative data are not sufficient in explaining company's performance, it needs to be supported with soft fact (qualitative data) such as number of employees, region where the business carried out and industry type (Bina, 2003). Simon (2013) discovered that firm credit assessment is typically based only on hard information, however, in his study, he emphasized the relevance of including soft information in addition to hard information to improve credit default prediction. He found that the soft information improved the credit default prediction model (Simon<sup>[SEP]</sup>, 2013)

Very limited research is available in considering role of qualitative information such as management quality and market position (Bina, 2003). In addition, non-financial factors include age of company, educational level of owner of the company need to be taking into consideration (kanitsorn & Dessalegn, 2011). Barbara et al (2008) has considered both financial and non-financial factor such as profitability, debt level, sector and geographical or location matter in her study.

Dietmar & Timm, (1998) found that increase in loan volume might require bank to demand collateral if the company's size is small. Therefore it is important to connect between the loan volume and company's size before bank granted financing to the company.

In existing Credit risk assessment model, loan provider includes various types of hard information (quantitative information), even though the model release almost 80% accuracy, but Francesco et al (2013) strongly suggest to consider non financial factor in future model in order to understand how this type of data affect financial and credit historical determinants. According to Bogdan (2013) banks must use different type of information, skills and the experience of the management team, quality of the ownership, the company strategy and market share should be considered to get more precise lending decision.

Type of ratio	Reference									
Profitability	James & Hwan (2006), Allen et al (2004)									
	kanitsorn & Dessalegn (2011), Fabi et al (2005)									
	Dietsch & Petey (2002), Barbara et al (2008)									
	Dean & Silvia (2008), Altman & Sabato (2007									
Liquidity ratio	James & Hwan (2006), Allen et al (2004)									
	kanitsorn & Dessalegn (2011), Dietsch & Petey (2002)									
	Barbara et al (2008), Dean & Silvia (2008)									
	Altman & Sabato (2007)									
Leverage Ratio	James & Hwan (2006), Allen et al (2004)									
	kanitsorn & Dessalegn, (2011), Fabi et al (2005)									
	Dietsch and Petey (2002), Barbara et al (2008)									
	Dean & Silvia (2008), Altman & Sabato (2007)									
Activity Ratio	Dietsch and Petey (2002)									
Investment	Suggessted by: Bina (2003)									
Ratio										
Size of the	Barbara et al (2008)									
company										
Type of industry	Suggested by: Bina (2003), kanitsorn & Dessalegn									
	(2011)									
	Altman & Sabato (2007)									
Educational	Sugessted by:Bina (2003), kanitsorn & Dessalegn									
Level of Owner	(2011)									
of the company	Dean & Silvia, (2008)									

Figure 2: Summary of Literature Review

### 5.3. Methodology

All data in this research will be gathered from both primary and secondary data. Financial statement of the company consists of income statement and balance sheet will be bought from Companies Commission of Malaysia (SSM). Both types of distress and non-distress company will be used as a sample of study.

In developing the model, information will be gathered from different sources such as journals, books, magazines, newspaper and relevant web sites contributed to better understanding of research.

From literature review, it helps the researcher to set direction and determine relevant variables that in turn led to hypotheses development. Through extensive reading of previous research hypothesis will be developed for this study. Statistical analysis will be employed to analyze the accuracy of the model in order to assess company's capacity in securing loan.

This study will close the gap by develop a model to predict the company credit assessment with considering both financial and non financial factor .The assessment includes five categories of financial ratio, while, size, educational level of owner of the company and type of industry represent non financial factor.

### 5.3.1. Hypothesis

Use hypothesis to test the significant variable with high capability to assess credit risk.

H<sub>1</sub>: Company with low profitability ratio is likely to have high credit risk leading to failure in SME financing.

H<sub>2</sub>: Company with high leverage ratio is likely to have high credit risk leading to failure in SME financing.

H<sub>3</sub> : Company with low liquidity ratio is likely to have high credit risk leading to failure in SME financing.

H<sub>4</sub> : Company with low activity ratio is likely to have high credit risk leading to failure in SME financing.

H<sub>5</sub> : Company with low investment ratio is likely to have high credit risk leading to failure in SME financing.

H<sub>6</sub> : The small company is likely to have high credit risk leading to failure in SME financing.

H<sub>7</sub> : Company's owner with low educational level lead to high credit risk leading to failure in SME financing.

### 3.2 Research Framework

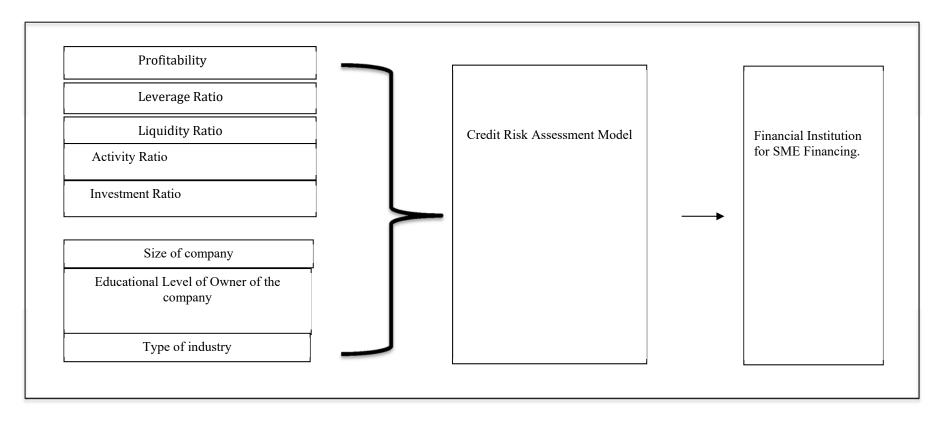


Figure 3: Research Framework

### 5.4. Conclusion

This study attempts to enhance the research contributions in the aspects of measuring company's performance by considering from both financial and non-financial factor. A few aspects in five categories of financial ratio will be explained and bring information in detail on financial part, while three factors represent non-financial factor.

Most of the previous research only focused on financial factor namely profitability, leverage, liquidity and activity (kanitsorn & Dessalegn, 2011), (Altman and Sabato, 2007) (James & Hwan, 2006). The researcher believed that these aspects are very powerful in determining the company financial performance and the information are enough in developing a model on credit risk assessment.

In addition in improving the model, this research will include another category of financial ratio namely investment ratio which will give more impact and accuracy in measuring financial health of the company. Besides an additional category of financial ratio, this study proposes to consider non-financial factors specifically size, educational level and types of industry into the model as it will bring in depth picture of the company performance in assessing credit risk. Company's size has been tested before, while type of industry and educational level of owner of the company is proposes as future research to improvise the existing model. After completing this study, research institution will have a better reference in assessing company's credit risk. Creditor, investor and fund provider will have precise model in assessing company's credit risk in order to reduce loan default. In addition all identified problems will be answered and benefit will goes to all parties involve. SME's manager and financial consultant can use the model in setting their business strategies and advising client in developing good and prudent financial standing.

Besides that the study is expected to contribute massive idea to policy maker especially in identifying the major problem that they have to solve in bridging the industry to support the New Economic Model by contributing to the per capita income in 2020.

## **CHAPTER 6 :**

### CONCLUSION

In conclusion, from three objectives conducted in this study, Basel Standard guidelines are aware among the financial policy maker. These guidelines assist financial institution to have a proper system in determining the level of capital needs to be hold in mitigating the possible risk in future. The committee improvises the guideline to be more comprehensive by considering all operational aspect from reviewing until reporting system. With unique combination between text mining and correspondence analysis, besides the comprehensive statistical analysis, this study manage to explore and examine the awareness and discussion about Basel Standard among the public including the financial expert and policy maker by analyze the trend of discussion using Rmecab and Mecab through the news published in Nikkei 21. Furthermore this discussion will give massive idea about the Basel standard even though the news was published in Japanese language. Rmecab and Mecab are able to read the Japanese character by identify the nouns related to searching keywords.

In order to answer the research question on how Basel implementation give impact to financial performance and macroeconomic indicator, this study choose to run the analysis by taking regional bank in japan as a sample of data. Remarkable macroeconomic indicators such as gross domestic product, inflation rate and real exchange rate were considered. In addition common ratios in analyzing the bank performance are taking into consideration. Economic performance represented by GDP and MS show a negative sign, implying worsening economic levels should encourage the banks to attract more reserve to avoid bankruptcy. Most of the macroeconomic indicators indicate the same result as compare to previous study.

Basel committee of Basel Standard review the existing Basel after remarkable event occurs such as financial crisis in 2008, collapse of Lehman Brother due to subprime issue eventually bring the huge impact mostly to lender involve in mortgage activities. Loan release to unqualified borrower with financial limitation contributes to high default loan to the bank. Therefore Basel III was introduce in 2010 with better framework in calculating the minimum capital adequacy need to be secured in order to mitigate the default risk by enhancing supervisory review process and transparency of credit scoring system. However, Basel III is seems to degrade the GDP of the country that implement it. Therefore, Objective 3 is conducted and reached through time series analysis. The result implies that the negative trend between GDP of the country and bank capital to asset ratio is occurred. In other words, the more minimum capital adequacy is secured by bank the GDP of the country is dropped.

This study will contribute to the massive reference among researcher. Other than that, the analysis done involving the financial performance of banking institution and macroeconomic indicator of Japan and Malaysia with respect to the standard will give several ideas to economist in forecasting future economic performance.

## REFERENCES

- [1] 52nd Annual AIJA Congress Prague, 2014
- [2] Abba Gabriel Ogere, Zachariah Peter, & E.E. Inyang, "Capital Adequacy Ratio and Banking Risks in the Nigeria Money Deposit Banks", (2013) Research Journal of Finance and Accounting, ISSN 2222-1697 Vo 4 No 17 2013
- [3] Adegbite E.O, "The Nigerian Financial System:Emerging Issues and Global Relevance", (2010), *Department of Finance University of Lagos*.
- [4] Ah Hwee Tan, "Text Mining: The State of the Art and the Challenges", (1999)
- [5] Ahmet, & Hasan. (2011). Determinant of capital adequacy ratio in Turkish Bank: A panel data analysis. *African Journal of Business Management*, 5(27), 11199-11209. http://dx.doi.org/105897/AJBM 111957
- [6] Aleksandra Zuk Butkuviena, Dalia Vaituleviciene, Julija Staroselskaja. Vilnus University Lithuania, "Capital Adequacy (Solvency) and Liquidity Risk Management: Analysis, Evaluation, and Possibilities for Improvement",(2014) ISSN 1392-1258 Ekonomika 2014 Vol 93(2)
- [7] Al-Sabgah, N. M. (2004). Determinants of Capital Adequacy Ratio in Jordian Banks. MSc Thesis, Yarmouk University of Jordan.
- [8] Angelini, P., Clerc, L., Cúrdia, V., Gambacorta, L., Gerali, A., Locarno, A., ... & Vlček, J. (2015). Basel III: Long-term Impact on Economic Performance and Fluctuations. The Manchester School, 83(2), 217-251.
- [9] Asikhia Olalekan, Sokefun Adeyinka, "Capital Adequacy and Banks" Profitability: An Empirical Evidence from Nigeria", (2013) American International Journal of Contemporary Research Vol. 3 No. 10, October 2013

- [10] Barbara Luppi, Massililiano Marzo and Antonello E Scorcu, (2008), A credit Risk Model for Italian, SMEs, Universita Degli studi Di Modena, Dipatimento di Economia Politica.
- [11]Basel Committee on Banking Supervision. (2001). Overview of the New Capital Accord.
- [12]Basel III Regulatory Consistency Assessment (level 2) Japan, (2012), Report For Bank International Settlement (BIS)
- [13]Bina Lehman, (2003), Is It Worth the While?The Relevance of Qualitative Information in Credit Rating, working paper presented at EFMA 2003 Helinski Meetings. P 1-25.
- [14]BNM/RH/NT 007-25 Prudential Financial Policy Department Islamic Banking and Takaful Department
- [15]Bogdan Constantin Voroneanu, (2013) Current Trends in the Approach of the Credit Relationship Between Banks and Companies, University Iasi Romania, Journal of Public Administration, Finance and Law ,Issue 3/2013.
- [16] Damona Doye,(1976), Evaluating Financial Performance and Position, Oklahoma L.Shashua, Y. Goldschmidt, an Index For Evaluating Financial Index, 1976 State University, AGEC-790.
- [17] David Meyer, Kurt Hornik & Ingo Feinerer, "Text Mining Infrastructure in R, Journal of Statistical Software", (2008), Volume 25, Issue 5
- [18] Dean Fantazzini and Silvia Figini, (2008), Random Survival Forests Models for SME Credit Risk Measurement. Methodol Comput Appl Probab 11:29-45.
- [19] Dietmar Harho and Timm Korting, (1998), Lending Relationships In Germany Empirical Evidence From Survey Data ,Centre for Economic Policy Research (CEPR), Journal of Banking & Finance 22 (1998) 1317±1353.

- [20] Dietsch, M. and J. Petey, (2002), The Credit Risk in SME Loans Portfolios: Modeling Issues, Pricing and Capital Requirements", Journal of Banking and Finance, 26, 303-322.
- [21] Dörre, J., Gerstl, P., & Seiffert, R. (1999, August). Text mining: finding nuggets in mountains of textual data. In Proceedings of the fifth ACM SIGKDD international conference on Knowledge discovery and data mining (pp. 398-401). ACM.
- [22] Edward I. Altman and Gabriele Sabato, (2007), Modeling credit Risk For SMEs:
  Evidence from US Market, Abacus Journal 43(3), 332-357, DOI: 10.1111/j.1467-6281.2007.00234.x
- [23] Eufrocinio M.Bernabe Jr & Jami'ah Jaffar, (2013), Gauging The Macroeconomic Impact of Basel III on Malaysia, The SEACEN Centre.
- [24] Fabi, F., S. Laviola and P.MarulloReedtz, (2005), The New Basel Capital Accord and Banks' Lending Decisions, Journal of Financial Stability, 1, 501-521.
- [25]Fan, W., Wallace, L., Rich, S., & Zhang, Z. (2006). Tapping the power of text mining. Communications of the ACM, 49(9), 76-82.
- [26] Financial Stability and Payment system Report, (2010), Basel III and its Potential Implication on Malaysia and the Financial System, Regulatory and Supervisory Framework.
- [27] Francesco Dainelli, Francesco Giunta and Fabrizio Cipollini, (2013), Determinants of SME Credit Worthiness Under Basel Rules: The Value of Credit History Information, University of Florence, PSL Quarterly Review, Vol. 66, No. 264, pp. 21-47, 2013.

- [28] Franz R.hahn, (2003), The New Basel Capital Accord (Basel II) From a Macroeconomic Point of view, Austrian Economic Quarterlty 2/2003
- [29] G. O., Zachariah, P., & Inyang, E. E. (2013). Capital Adequacy Ratio and Banking Risks in the Nigeria Money Deposit Banks. *Research Journal of Finance and Accounting*, 4(17).
- [30] Godfrey, J., Hodgson, A., Tarca, A., Hamilton, J.& Holmes, S. (2010), Accounting Theory. Milton QLD: John Wiley & Sons.
- [31] Greenacre, M. (2007). Correspondence analysis in practice. CRC press.
- [32] Hanke, S. H. (2013). Basel's Capital Curse. *Financial Nigeria: Development* and Finance Journal, 5(54), 34-37.
- [33] Harley Tega Williams, "Determinant of Capital Adequacy in the Banking Sub sector of the Nigerian Economy: Efficacy of Camels. (A Model Specification with Co Integration Analysis)", (2011) Inter Market control by definition is price system where the prices are set by sellers and consumer according to law of supply and demand without any intervention by government. International *Journal of Academic Research in Business and Social Sciences October 2011,* vol 1 No 3 ISSN: 2222-6990
- [34] Hassan, M. K., & Bashir, A. H. M. (2003). Determinants of Islamic banking profitability. In *the 10th ERF Annual Conference*. Morocco.
- [35] http://www.worldbank.org
- [36] Institute of International Finance, (2011), the Cumulative Impact on the Global Economy of Changes in the Financial Regulatory Framework.
- [37] James W. Kolari, G. Hwan Shin (2006) Assessing the Profitability and Riskiness of Small Business Lenders in the Banking Industry. Available at SSRN <u>http://ssrn.com/abstract=1017093.</u>

- [38] Japanese Bankers Association. (n. d.). Retrieved from http://www.zenginkyo.or.jp/en/outline/list-of-members/
- [39] Jaroslav Belas, Premysl Bartos, Roman Habanik and Valer Hlawiczka (2013), Determinants of Credit Risk of SMEs in the Banking Sector of the Czech Republic and Slovakia, PSL Quarterly Review, vol. 66 n. 264 (2013), 21-47.
- [40] Junichi, A., Akira, S., & Masashi, Y. (2013). Still Rooms to Devise for Loan to Disaster- Affected Firm. Japan Financial Report, FY2012. Japan Center for Economic Research.
- [41]Kanitsorn Terdpaopong and Dessalegn Getie Mihret, (2011), Modeling SME Credit Risk Thai Empirical Evidence, Management Pty.Ltd. Small Enterprise Research (2011) 18(1):63-79.
- [42]L. Shashua and Y. Goldschmidt, (1974), An Index for Evaluating Financial Performance, The Journal of Finance, Vol. 29, No. 3 (Jun, 1974), pp. 797-814, DOI: 10.2307/2978593.
- [43]Lin S.L, (2009), A New two-stages Hybrid Approach of Credit Risk in Banking Industry, Expert System with Applicant 36(4),83333-8341.
- [44]Linda Allen, Gayle DeLong and Anthony Saunders, (2004), Issues In The Credit Risk Modeling Of Retail Markets, (2004), Journal of Banking and Finance 28(2004) 727-752 DOI:10.1016/j.jbankfin.2003.10.004
- [45] Locarno, A. (2011). The macroeconomic impact of Basel III on the Italian economy. Bank of Italy Occasional Paper (88). http://dx.doi.org/10.2139/ssrn.1849870
- [46] Macroeconomic Assessment Group, (2010) Assessing the Macroeconomic Impact of the Transition to Stronger Capital and Liquidity Requirements.
- [47] Maria Concette Chiuri, Giovanni Ferri and Giovanni Majnoni, (2001), The

Macroeconomic Impact of Bank Capital Requirement in Emerging Economies: past Evidence to Assess the Future, World Bank Group. DOI: http://dx.doi.org/10.1596/1813-9450-2605

- [48]Nikos Kalogeras, Joost M.E.Pennings, Joost Kiukman, Misheal Doumpos, (2011), Is the Ownership Structure Model a Decesive Determinatant of Co-Operative Financial Distress? A Financial Assessment.
- [49]Norlida Abdul Manab, Ng Yen Theng and Rohani Md-Rus , (2015), The Determinants of Credit Risk in Malaysia Universiti Utara Malaysia, Sintok, Malaysia, Procedia Social and Behavioral Sciences 172 (2015) 301 308 DOI:10.1016/j.sbspro.2015.01.368.
- [50] Normah Mohd. Aris (2006), Chief Statistician, Department of Statistics, Malaysia, SMEs: Building Blocks For Economic Growth.
- [51] Patrick Slovik and Boris Cournede, (2011), Macroeconomic Impact of Basel Ill, OECD Economics Department Working papers No 844, Doi http://dx.doi.org/10.1787/5kghwnhkkjs8-en
- [52] Ramayah Thurasamy, Osman Mohamad and Malliga Marimuthu, (2009), Technology Adoption Among Small and Medium Enterprises (SME's), A Research Agenda, World Academy of Science, Engineering and Technology 53.
- [53] Regional Bank Association of Japan. (n. d.). Retrieved from http://www.chiginkyo.or.jp/app/contents.php?category\_id=17
- [54] Romdhane, M. (2012). The Determinants of Banks' Capital Ratio in Developing Countries: Empirical Evidence from Tunisia. *Research Journal of Finance and Accounting*, 3(1).
- [55] Samson, O. (2012). Department of Finance University of Lagos, Lagos, Nigeria.In T. W. Harley (Ed.), An Empirical Analysis of Capital Adequacy in the

BankingSub-SectoroftheNigeriaEconomy.http://dx.doi.org/10.5539/ijef.v4n5p208

- [56] Santos, H., & Bernabe Jr, E. M. (2012). The Macroeconomic Effects of Basel III Implementation in the Philippines: A Preliminary Assessment (No. 17). BSP Working Paper Series.
- [57] Shearman & Stearling LLP, (2011), The New Basel Ill Framework: implication for banking Organizations, Financial Institution Advisory & Financial Regulatory.
- [58] Simon Cornee, (2012), The Relevance of Soft Information for Predicting Small Business Credit Default: Evidence from a Social Bank, University of Rennes' CREM Working Paper 2012-26.
- [59] Siti Norbaya Yahaya, Nusaibah Mansor & Kazuhiro Okazaki, (2016), Financial Performance and Economic Impact on Capital Adequacy Ratio in Japan, International Journal of Business and Management, DOI: http://dx.doi.org/10.5539/ijbm.v11n4p14
- [60] SMECorp Malaysia 2011. "SME Annual Report 20011". Report, Kuala Lumpur, Malaysia.
- [61] Ter Braak, C. J. (1986). Canonical correspondence analysis: a new eigenvector technique for multivariate direct gradient analysis. Ecology, 67(5), 1167-1179.
- [62] The New Basel III Framework: Navigating Changes in Bank Capital Management October 2010, A publication of PwC's Financial Services Institute (FSI)
- [63] Thorsten Beck, (2007), Financing Constraints of SMEs in Developing Countries: Evidence, Determinants and Solutions, Tilburg University, School of Economics and Management.

- [64] Tor Jacobson, Jesper Linde and Kasper Roszbach, (2005), Credit Risk Versus Capital Requirements Under Basel II: Are SME Loans And Retail Credit Really Different?, Journal of Financial Services Research, October 2005, Volume 28, Issue 1, pp 43-75, DOI: 10.1007/s10693-005-4356-4.
- [65] Toshikazu Sakai, Bingham Sakai, Mimura Aizawa, "The Implementation of the BASEL III guidelines in Japan Banking, Finance and Capital Markets Law Commission", (2014)
- [66] Víctor, E. B., & Juan, M. B. (2000). The Effectiveness of Bank Capital Adequacy Requirements: A Theoretical and Empirical.
- [67] Weiss, S. M., Indurkhya, N., Zhang, T., & Damerau, F. (2010). Text mining: predictive methods for analyzing unstructured information. Springer Science & Business Media.
- [68] Witten, I. H. (2004). Text Mining.
- [69] Xavier Salamin, Doris Hanappi, "Women and International Assignments A Systematic literature Review Exploring Textual Data by Correspondence Analysis", (2014) Journal of Global Mobility Vol 2 no 3 2012, pp 343-374

## Appendixes

Word	Y04	Y05	Y06	Y07	Y08	Y09	Y10	Y11	Y12	Y13	Y14
Window-dressing	12	0	0	0	0	0	0	0	0	0	0
Amendment	9	6	17	0	1	1	4	1	3	0	0
Solicitation	9	9	11	1	0	0	0	0	0	0	0
Settlement	4	4	0	1	0	2	2	2	1	0	0
Improvement	16	9	2	13	9	4	6	4	0	4	1
Enforcement	3	8	9	3	3	2	1	3	0	2	1
Derivative	2	0	10	1	0	1	2	2	0	4	0
Assets	4	12	15	40	9	23	9	9	19	4	14
System	5	7	6	27	2	13	17	14	16	6	13
Rules	21	3	0	3	1	5	23	2	22	2	10
Management	14	9	24	75	2	7	7	4	10	2	1
Investment	13	34	76	73	31	8	34	26	6	8	15
Trend	0	0	2	9	2	2	2	1	1	2	1
Price	1	0	12	20	15	8	6	11	2	16	4
UFJ	1	1	0	6	5	2	0	6	3	0	0
Adequate	3	1	1	10	9	8	1	10	0	2	0
Credit union	0	0	4	11	8	8	6	5	0	1	0
Rating	9	1	0	29	5	9	6	4	0	0	0
Stock prices	1	0	1	17	4	4	5	4	4	0	7
Environment	2	1	1	13	6	5	3	5	0	6	0
Audit	2	0	1	5	4	0	0	1	1	0	0
Monitoring	2	4	1	3	2	16	4	20	0	2	3
Directed by	8	9	2	22	7	38	35	34	17	42	5

Association	1	1	6	2	4	1	3	6	5	1	0
Capital	22	22	9	54	23	47	35	86	37	13	35
Implementation	11	5	2	30	5	19	11	13	4	6	2
Bubble	1	0	16	5	2	3	20	2	4	28	10
Policy	9	7	5	53	11	44	15	71	13	18	17
Asia	2	0	0	1	3	9	3	17	4	0	0
Necessary	9	36	19	75	14	33	32	50	18	9	15
Evaluation	2	18	7	46	10	12	24	28	10	2	5
Loan	2	9	10	48	22	14	10	31	5	4	2
Profit	2	12	6	47	17	3	40	30	12	1	10
Discussion	0	4	0	14	4	10	35	20	6	4	12
Growth	0	2	2	17	15	10	10	64	4	22	7
Lending	0	5	8	20	1	3	11	8	5	2	0
Bankruptcy	0	1	1	20	13	12	10	8	10	18	4
Bank	23	58	43	96	35	61	89	140	92	94	56
International	21	7	2	28	14	15	23	47	29	38	10
Deficit	0	0	0	6	22	11	6	19	1	3	0
China	0	2	3	10	1	12	2	22	11	4	0
Capital	0	2	4	0	1	0	3	4	2	0	0
Basel	13	0	0	1	0	2	8	7	24	3	3
EUR	2	0	3	3	0	4	1	18	9	0	0
Europe	1	5	1	10	1	6	18	20	14	8	0
Recovery	2	0	2	7	4	7	6	24	6	5	2
Countries	1	0	0	3	2	9	31	35	7	14	4
IMF	1	0	0	1	3	6	0	22	2	2	0
Strategy	1	0	1	19	8	6	5	4	3	2	1
Ratio	3	5	2	37	12	14	11	16	17	0	1

Japan	8	15	5	21	22	14	56	48	19	10	14
Crisis	3	2	1	7	21	34	132	82	31	45	26
Regulation	30	26	35	34	9	84	175	90	119	94	72
Earthquake disaster	0	0	0	0	0	0	0	11	0	1	0
Fukushima	0	0	0	0	0	0	0	7	0	0	0
FRB	1	0	0	2	0	0	4	4	3	14	5

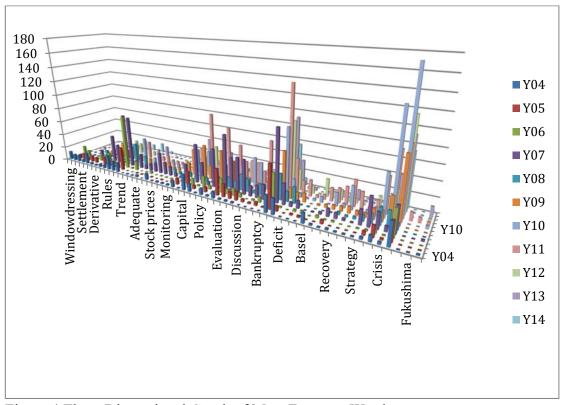


Figure 4 Three Dimensional Graph of Most Frequent Word

### **Acknowledgment**

I have acknowledged that the pursuit of my PhD is not a single journey. There are a number of individuals whom I owe a special debt of gratitude. First and foremost, my sincere appreciation and heartfelt thanks go to my supervisor, Professor Dr kazuhiro Okazaki, enduring this journey would not have been possible without their encouragement, guidance and farsightedness.

My profound gratitude also goes to academic and non-academic staffs at the Graduate School of Business Administration and Computer Sciences of Aichi Institute of Technology for their supports in various forms. I have also appreciated the friendship of my fellow research group. May this experience open up a whole lot of exciting things in our lives.

My heartfelt thanks are extended to my study sponsorships, Ministry of Higher Education of Malaysia and Universiti Teknikal Malaysia Melaka, I am utterly grateful to be given this privilege and experienced the interesting yet challenging world of academia.

Last but definitely not the least, my deepest appreciation to my beloved husband, Mohd Hafiz Bakar, for the unrelenting support he has afforded me. Not to forget my dear mother, Radziah and my love late father, Yahaya Hassan for being there for me through thick and thin, besides sending me never ends doa for my life. Special thanks also goes to my children, Umar Rayyan, Aqeel Darwish and Qaseh Audrey, who have constantly reminded me of what matters most in life. Also to my supportive family members, thanks for the prayers and unconditional love.

# **List of Publications**

## <u>Journal</u>

## **Principle**

1. Reviewed and to be published

Siti Norbaya Yahaya, Nusaibah Mansor & Kazuhiro Okazaki, (2016), Analyzing Trend Of Capital Adequacy And Basel Standard Using Text Mining Technique, International *Journal Of The Japan Association Of Management Systems, Vol 8* 

2. Review In Progress

Siti Norbaya Yahaya, Nusaibah Mansor & Kazuhiro Okazaki, (2016), The Impact Of Basel Standard On Macroeconomic: Case Of Japan And Malaysia, Aichi Instutite Of Technology Journal.

3. Siti Norbaya Yahaya, Nusaibah Mansor & Kazuhiro Okazaki, (2016), Financial Performances And Economic Impact On Capital Adequacy Ratio In Japan, International Journal Of Business Management, Issn-1833-3850 (P), page 14 - 21 4. Siti Norbaya Yahaya, Nusaibah Mansor & Kazuhiro Okazaki, (2016), Credit Risk Model: The Conceptual Framework Of Sme Financing, International Journal Of Research And Reviews In Applied Sciences -Volume 26, Issue 3, 201, page 113 - 119

### <u>Co-Author</u>

5. (*Review in progress*)

Mansor, N., Yahaya, S., N., Okazaki, K. (2016) Management of Risk in New Product Development (NPD): Comparison between Japan and Malaysia SMEs. *Aichi Institute of Technology Journal*.

- Mansor, N., Yahaya, S. N., Okazaki, K. (2016) Risk Factors Affecting New Product Development (Npd) Performance In Small Medium Enterprises (Smes) *International Journal Of Research And Reviews In Applied Sciences*, 27 (1), P.18-25.
- Mansor, N., Yahaya, S. N., Okazaki, K. (2016) Analyzing Risk Management Trend and Pattern Using Correspondence Analysis: Text Mining Approach. International Journal Of Standardization (*reviewed to be published*)
- Mansor, N., Yahaya, S. N., Okazaki, K. (2016) Determining Risks On New Product Development (NPD) Performance In Small Medium Enterprises (SME). *International Journal Of Management And Applied Science*, 1 (10), P.141-144.

- Mansor, N., Yahaya, S. N., Nizam, N. Z., & Hoshino, Y. (2014). Consumers' Acceptance Towards Green Technology In Automotive Industries In Malacca, Malaysia. *International Journal Of Business Administration*, 5(1), P27-30.
- 10. Nurul Zarirah Nizam, Ismi Rajiani, Nusaibah Mansor, Siti Norbaya Yahaya (2012) "Understanding Green Purchase Behavior among Gen Y in Malaysia by Examining the Factors Influenced", Interdisciplinary Journal of Contemporary Research in Businesss, june 2014, vol 6 no 2, page 181 194

### **Proceeding**

### **Principle**

- 11. Siti Norbaya Yahaya, Nusaibah Mansor & Kazuhiro Okazaki, (2016), The Macroeconomic Impact Of Basel Standard; Comparative Study Between Developed And Developing Country, Proceeding Of 57<sup>th</sup> Annual Conference Of Japanese Association Of Management System.
- Siti Norbaya Yahaya, Nusaibah Mansor & Kazuhiro Okazaki, (2015)
   Financial Performance And Economic Impact On Capital Adequacy Ratio, Proceedings Of 2nd Iastem International Conference, Boston, Usa, 25th October 2015, Isbn: 978-93-85832-21-5, page 49 - 52
- 13. Siti Norbaya Yahaya, Nusaibah Mansor & Kazuhiro Okazaki, (2015), Analyzing Trend Of Capital Adequacy And Basel Standard Using Text Mining Technique, Proceeding Of 54<sup>th</sup> Annual Conference Of Japanese Association Of Management System, Page 234 – 235
- 14. Siti Norbaya Yahaya, Nusaibah Mansor, Nurul Zarirah Nizam & Md Nor Hayati Tahir,(2011) Modeling Technology Transfer From University to SME, Proceeding of The VI Malaysian National Economic Conference,2011

### <u>Co-Author</u>

- 15. Mansor, N., Yahaya, S. N., Okazaki, K. (2015) Analyzing Risk Management Standard Trend and Pattern: Textual Mining Approach, Proceedings of 3rd International Society for Standardization Studies, Nagaragawa, Gifu, 11 July 2015.
- 16. Mansor, N., Yahaya, S. N., Okazaki, K. (2015) Determining risks on new product development (NPD) performance in small Medium enterprises (smes) Proceedings of ISER 6 th International Conference, Sydney, Australia, 12th September 2015, ISBN: 978-93-85465-99-4., page 53 56
- Nusaibah Mansor, Siti Norbaya Yahaya, Kazuhiro Okazaki (2016) "Reducing Risk through Halal Standardization in Food Industry" Proceedings of 5<sup>th</sup> International Conference, International Society for Standardization Studies, Jiyugaoka, 30-31 July 2016, p.133-134.
- Mansor, N., Yahaya, S., N., Okazaki, K. Analysis of risk in new product development: Comparison between Japan and Malaysia SMEs. The 58<sup>th</sup> Japan Association of Management Systems (JAMS), Hokkaido. 4-5 October 2016.
- 19. Nusaibah Mansor, Siti Norbaya Yahaya, Nurul Zarurah Nizam, Othman Aman (2011) "Consumer Acceptance Towards Green Technology in

101

Automotive Industries." Proceedings of International Conference on Management, Penang, 941-946.

20. Nurul Zarirah Nizam, Nusaibah Mansor, Mukhiffun Mukapit & Siti Norbaya Yahaya,(2011) Factors Influencing Customers' Decision to Buy Green Product Design in Malaysia, Proceeding of The VI Malaysian National Economic Conference,2011,Volume 1, pp 362 – 367